### CITY OF GROVES

### Notice of Regular Meeting of the City Council

City Council Chamber February 26, 2024

Groves City Hall 5:00 p.m.

### **AGENDA**

- I. Call Meeting to Order and Prayer.
- II. Roll Call.
- III. Welcome and Recognize Guests and News Media.
- IV. Approve the minutes of the February 12, 2024 City Council Meeting.
- V. Reports/Citizen Comments:
  - a. Presentation of the 2023 UCR/NIBIRS Report Interim City Marshal Christopher Robin.
  - b. Presentation of the 2023 Racial Profiling Report Interim City Marshal Christopher Robin.

#### VI. Mayor:

- a. Deliberate and act on a proposal to conduct a utilities rate analysis.
- Deliberate and act to authorize the City Manager to issue requests for proposals for administrative services and requests for qualifications for engineering services for the American Rescue Plan.

#### VII. City Manager:

- a. Invoices
- VIII. Executive Session: The City Council will meet in Executive Session pursuant to Texas Local Government Code Section 551.071 which authorizes a governmental body to consult with its Attorney in an Executive Session to seek his or her advice on legal matters.
- IX. Reconvene Open Session:
- X. Councilmember Comments:
- XI. Adjourn.

## City of Groves Agenda Item Information Form

Council Meeting Date: Feb 26th, 2024 Department: Police Agenda Item No.				
Title for Item (same as to be placed on Agenda): Presentation of the 2023 UCR/NIBIRS Report – Interim City Marshal Christopher Robin				
Party(ies) requesting placement of this item on the agenda: Interim City Marshal				
Submitted to City Manager's Office on: Date: <u>2/20/2024</u> Time: <u>11:00 AM</u> By: <u>Marshal</u>				
Explanation of Item: This is an annual presentation of the yearly Uniform Crime Report statistics. Multiple previous years of data are also included for reference and comparison.				
Deadline for Approval: Immediately				
Staff Recommendation: Not an action item, deliberation only.				
Alternative (if any) for consideration: None				
Identify any attachments to this document: Memo, attached reports				
Specific Council Action Requested: None (Information item only) X Motion  Ordinance – Number Resolution – Number Other – Specify:				
Signed:Date:Date:				
FUNDING (IF APPLICABLE)				
Are sufficient funds specifically designated and currently available for this purpose? YES NO If yes, specify account no If no, explain and identify intended funding source:				
PAYMENT REQUEST				
Amount of requested payment \$\ \ \ \ \ \ \ \ \ \ \ \ \ \ \ \ \ \ \				
ACTION TAKEN BY COUNCIL				
APPROVED: NOT APPROVED: Any follow-up action required? YES NO If yes, explain				

### **MEMORANDUM**

To: Mayor Chris Borne, City Council Members Mark McAdams,

Pete Konidis, Paul Oliver, and Rhonda Dugas

From: Christopher Robin, Interim City Marshal

Date: February 20, 2024

Re: 2023 Uniform Crime Report Statistics



I have attached a UCR crime comparison chart which contains data from 2002 and continues through 2023. In 2023, the total number of UCR crimes increased slightly from 2022 (251 total) to 265. This was a difference of 14 crimes committed.

•	Murder -	0
•	Rape -	10
•	Robbery -	5
•	Aggravated Assault -	48
•	Burglary -	35
•	Theft -	142
•	Auto Theft -	25

The total of 265 remains well below average when looking at UCRs since 2002. In addition, our clearance rate (crimes solved) continues to remain at an acceptable level. We still seek to prioritize proactive policing versus reactive policing. We are less than full staff and hope to have testing dates within the next few weeks, in terms of applicants. Reaching full staff will assist us in achieving our proactivity goals.

Please see the attached reports and charts for trend comparisons.

City of Groves



### Groves Crime Summary from 2002 to 2023

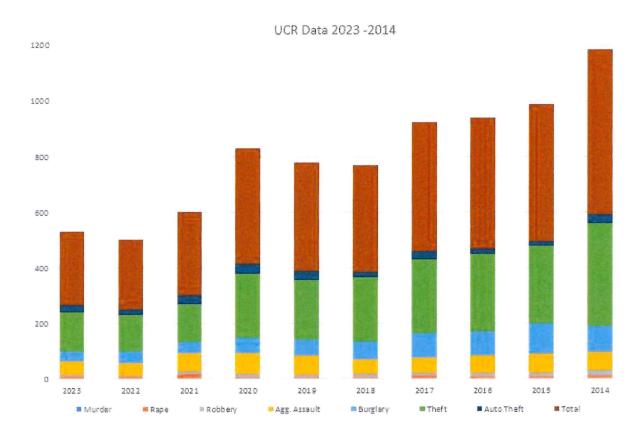
2023	Murder	Rape	Robbery	Agg. Assault	Burglary	Theft	Auto Theft	Total
	0	10	5	48	35	142	25	265
						-		
2022	Murder	Rape	Robbery	Agg. Assault	Burglary	Theft	Auto Theft	Total
	1	7	5	43	44	130	21	251
2021	Murder	Rape	Robbery	Agg. Assault	Burglary	Theft	Auto Theft	Total
	0	17	11	65	41	135	32	301
	-		7.7					
2020	Murder	Rape	Robbery	Agg. Assault	Burglary	Theft	Auto Theft	Total
	1	6	12	75	54	232	35	415
2019	Murder	Rape	Robbery	Agg. Assault	Burglary	Theft	Auto Theft	Total
	0	7	9	68	58	215	31	389
		· · · · · · · · · · · · · · · · · · ·						
2018	Murder	Rape	Robbery	Agg. Assault	Burglary	Theft	Auto Theft	Total
	0	7	13	51	63	231	20	385
2017	Murder	Rape	Robbery	Agg. Assault	Burglary	Theft	Auto Theft	Total
	0	13	10	54	85	268	31	461
2016	Murder	Rape	Robbery	Agg. Assault	Burglary	Theft	Auto Theft	Total
	0	8	13	62	86	281	20	470
								-
2015	Murder	Rape	Robbery	Agg. Assault	Burglary	Theft	Auto Theft	Total
	0	9	13	69	107	282	14	494
					<u> </u>	-		
2014	Murder	Rape	Robbery	Agg. Assault	Burglary	Theft	Auto Theft	Total
	1	10	19	66	92	370	34	592
			Document of the second					
2013	Murder	Rape	Robbery	Agg. Assault	Burglary	Theft	Auto Theft	Total
	0	8	17	54	130	364	29	602
2012	Murder	Rape	Robbery	Agg. Assault	Burglary	Theft	Auto Theft	Total
	ī	7	8	57	124	399	15	611
2011	Murder	Rape	Robbery	Agg. Assault	Burglary	Theft	Auto Theft	Total
	1	3	14	42	153	462	29	628
2010	Murder	Rape	Robbery	Agg. Assault	Burglary	Theft	Auto Theft	Total
	0	2	12	38	148	333	22	555
2009	Murder	Rape	Robbery	Agg. Assault	Burglary	Theft	Auto Theft	Total
	1	1	18	33	139	305	31	528
			Controller					

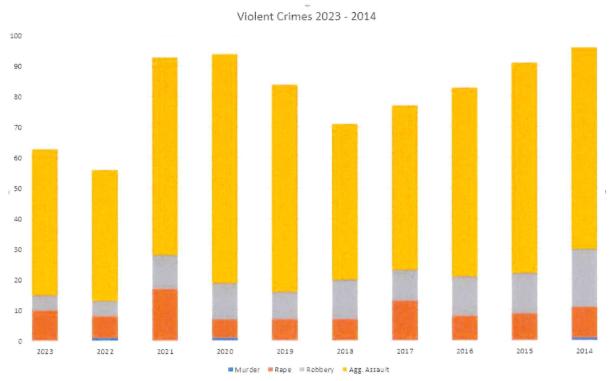


### **Groves Crime Summary from 2002 to 2023**

2008	Murder	Rape	Robbery	Agg. Assault	Burglary	Theft	Auto Theft	Total
	0	6	16	21	133	330	41	547
2007	Murder	Rape	Robbery	Agg. Assault	Burglary	Theft	Auto Theft	Total
	0	4	20	16	147	332	44	563
2006	Murder	Rape	Robbery	Agg. Assault	Burglary	Theft	Auto Theft	Total
	1	0	20	17	135	330	35	538
2005	Murder	Rape	Robbery	Agg. Assault	Burglary	Theft	Auto Theft	Total
	0	0	8	14	140	379	56	597
2004	Murder	Rape	Robbery	Agg. Assault	Burglary	Theft	Auto Theft	Total
	0	1	6	13	139	424	50	633
2003	Murder	Rape	Robbery	Agg. Assault	Burglary	Theft	Auto Theft	Total
2003	Murder 1	Rape 0	Robbery 17	Agg. Assault	Burglary 167	Theft 409	Auto Theft 45	Total 646
2003	Murder 1							-
2003	Murder 1							-
	1	0	17	7	167	409	45	646
	1 Murder	0	17 Robbery	7 Agg. Assault	167 Burglary	409 Theft	45 Auto Theft	646 Total
	1 Murder	0	17 Robbery	7 Agg. Assault	167 Burglary	409 Theft	45 Auto Theft	646 Total
2002	Murder 0	0 <b>Rape</b> 1	17 Robbery 28	7 Agg. Assault	Burglary 157	409 <b>Theft</b> 487	45 Auto Theft 59	646  Total 745







# City of Groves <u>Agenda Item Information Form</u>

Title for Item (same as to be placed on Agenda): Presentation of the 2023 Racial Profiling Report – Interim  City Marshal Christopher Robin
Party(ies) requesting placement of this item on the agenda: Interim City Marshal
Submitted to City Manager's Office on: Date: <u>2/20/2024</u> Time: <u>11:00 AM</u> By: <u>Marshal</u>
Explanation of Item: Each agency in the State of Texas is required by law to file an annual Racial Profiling Report to the state and to its governing body.
Deadline for Approval: Immediately
Staff Recommendation: Not an action item, deliberation only.
Alternative (if any) for consideration: None
Alternative (if any) for consideration: None
Identify any attachments to this document: Memo, attached reports
Specific Council Action Requested: None (Information item only) X Motion Ordinance – Number Resolution – Number Other – Specify:
Signed: Date: 2/20/24 Approved: Lity Manager Date: 02/21/24
FUNDING (IF APPLICABLE)
Are sufficient funds specifically designated and currently available for this purpose? YES NO If yes, specify account no.  If no, explain and identify intended funding source:
PAYMENT REQUEST
Amount of requested payment \$ N/A Cumulative total of payments to date for this project/item (if applicable): \$ Balance due for this project/purchase (if applicable): \$
ACTION TAKEN BY COUNCIL
APPROVED: NOT APPROVED: Any follow-up action required? YES NO If yes, explain

### MEMORANDUM

To: Mayor Chris Borne, City Council Members Mark McAdams,

Pete Konidis, Paul Oliver, and Rhonda Dugas

From: Christopher Robin, Interim City Marshal

Date: February 20, 2024

Re: 2023 Racial Profiling Report



Each agency in the State of Texas must file an annual Racial Profiling Report to their governing body. The first of these reports was submitted to the city council in 2003. In 2011, we also began submitting the data online to the Texas Commission on Law Enforcement (TCOLE), the regulatory state agency that establishes and enforces standards for law enforcement in Texas. During those years, the numbers collected by the Groves Police Department verify there has never been a disproportionate number of stops, searches, or arrests of minorities. Racism is not tolerated in this agency and the Groves Police Department does not condone selective enforcement of any kind. These reports can be accessed on the commission's website (<a href="www.tcole.texas.gov">www.tcole.texas.gov</a>) for public review.

Attached to this memo is the 2023 Groves Police Department Racial Profiling Report submitted to TCOLE. The report contains data collected from traffic/pedestrian stops conducted by the Groves Police Department. Data must be collected by every law enforcement agency in Texas that makes routine traffic stops and has working audio-visual equipment in every motor vehicle regularly used to make traffic stops.

Data collected by the Groves Police Department includes the race or ethnicity of the individual detained (African American, Asian, Caucasian, Hispanic, or Native American) and whether a search was conducted (consent or custodial). An online racial profiling report of this agency's general public contact information was submitted to TCOLE, as seen in the attachment.

As has been presented in previous years, a comparison of the demographics between Jefferson County as a whole and our city can be referenced below. This table demonstrates that officers can come into contact with a diverse ethnic population.

Traffic Stops - Groves Demographics vs. Jefferson County Demographics

Race/Ethnicity	Stops/Percentage	Groves/Jefferson County	
African American	1223 / 19.44%	9% / 34.5%	
Asian	163 / 2.59%	6.39% / 6%	
Caucasian	3143 / 49.97%	54.9% / 37.4%	
Hispanic	1702 / 27.06%	29.7% / 21.0%	
Native American	59 / 0.94%	0.01% / 1.1%	

4201 Main Avenue, Groves, Texas 77619 Phone: (409) 962-0244 Fax: (409) 960-5749

www.cigrovestx.com

## Racial Profiling Report | Full

Agency Name: GROVES POLICE DEPT.

Reporting Date: 02/16/2024 TCOLE Agency Number: 245204

Chief Administrator: CHRISTOPHER G. ROBIN

Agency Contact Information: Phone: (409) 962-0244

Email: crobin@cigrovestx.com

Mailing Address:

4201 Main Avenue GROVES, TX 77619

This Agency filed a full report

GROVES POLICE DEPT. has adopted a detailed written policy on racial profiling. Our policy:

- 1) clearly defines acts constituting racial profiling;
- 2) strictly prohibits peace officers employed by the GROVES POLICE DEPT. from engaging in racial profiling;
- 3) implements a process by which an individual may file a complaint with the GROVES POLICE DEPT. if the individual believes that a peace officer employed by the GROVES POLICE DEPT, has engaged in racial profiling with respect to the individual;
- 4) provides public education relating to the agency's complaint process;
- 5) requires appropriate corrective action to be taken against a peace officer employed by the GROVES POLICE DEPT. who, after an investigation, is shown to have engaged in racial profiling in violation of the GROVES POLICE DEPT. policy;
- 6) requires collection of information relating to motor vehicle stops in which a warning or citation is issued and to arrests made as a result of those stops, including information relating to:
  - a, the race or ethnicity of the individual detained;
  - b. whether a search was conducted and, if so, whether the individual detained consented to the search;
  - c. whether the peace officer knew the race or ethnicity of the individual detained before detaining that individual;
  - d. whether the peace officer used physical force that resulted in bodily injury during the stop;
  - e, the location of the stop;
  - f. the reason for the stop.
- 7) requires the chief administrator of the agency, regardless of whether the administrator is elected, employed, or appointed, to submit an annual report of the information collected under Subdivision (6) to:
  - a. the Commission on Law Enforcement; and
  - b. the governing body of each county or municipality served by the agency, if the agency is an agency of a county, municipality, or other political subdivision of the state.

The GROVES POLICE DEPT. has satisfied the statutory data audit requirements as prescribed in Article 2.133(c), Code of Criminal Procedure during the reporting period.

Executed by: Christopher G. Robin Interim City Marshal

Date: 02/16/2024

### Total stops: 6290

Street address or approximate loca	ation of the stop
City street	6136
US highway	0
County road	3
State highway	85
Private property or other	66
Was race or ethnicity known prior	to stop?
Yes	342
No	5948
Race / Ethnicity	
Alaska Native / American Indian	59
Asian / Pacific Islander	163
Black	1223
White	3143
Hispanic / Latino	1702
Gender	
Female	2402
Alaska Native / American	Indian 11
Asian / Pacific Islander	40
Black	471
White	1330
Hispanic / Latino	550
Male	3888
Alaska Native / American	Indian 48
Asian / Pacific Islander	123
Black	752
White	1813
Hispanic / Latino	1152
Reason for stop?	
Violation of law	91
Alaska Native / American	Indian 1
Asian / Pacific Islander	0
Black	24
White	48
	3 of 9

	Hispanic / Latino	10
Pree	xisting knowledge	14
	Alaska Native / American Indian	0
	Asian / Pacific Islander	0
	Black	5
	White	7
	Hispanic / Latino	2
Mov	ing traffic violation	5726
	Alaska Native / American Indian	56
	Asian / Pacific Islander	154
	Black	1104
	White	2853
	Hispanic / Latino	1559
Vehi	icle traffic violation	459
	Alaska Native / American Indian	2
	Asian / Pacific Islander	9
	Black	90
	White	235
	Hispanic / Latino	123
Was a	search conducted?	
Yes		53
	Alaska Native / American Indian	0
	Asian / Pacific Islander	0
	Black	19
	White	26
	Hispanic / Latino	8
No	•	6237
	Alaska Native / American Indian	59
	Asian / Pacific Islander	163
	Black	1204
	White	3117
	Hispanic / Latino	1694
Reaso	n for Search?	
Cor	nsent	18
	Alaska Native / American Indian	0
	Asian / Pacific Islander	0
	Black	3
	White	11

4 of 9

	Hispanic / Latino	4				
Cont	raband	3				
	Alaska Native / American Indian	0				
	Asian / Pacific Islander	0				
	Black	3				
	White	0				
	Hispanic / Latino	0				
Prob	able	26				
	Alaska Native / American Indian	0				
	Asian / Pacific Islander	0				
	Black	13				
	White	11				
	Hispanic / Latino	2				
Inve	ntory	4				
	Alaska Native / American Indian	0				
	Asian / Pacific Islander	0				
	Black	0				
	White	2				
	Hispanic / Latino	2				
Incid	lent to arrest	2				
	Alaska Native / American Indian	0				
	Asian / Pacific Islander	0				
	Black	0				
	White	2				
	Hispanic / Latino	0				
Was Co	ontraband discovered?					
Yes		33	Did th	e finding res	sult in a	arrest?
			(total s	hould equal	previo	us column)
	Alaska Native / American Indian	0	Yes	0	No	0
	Asian / Pacific Islander	0	Yes	0	No	0
	Black	15	Yes	1	No	14
	White	15	Yes	3	No	12
	Hispanic / Latino	3	Yes	1	No	2
No		20				
	Alaska Native / American Indian	0				
	Asian / Pacific Islander	0				
	Black	4				
	White	11				
	Hispanic / Latino	5				

5 of 9

### **Description of contraband**

Drugs	28
Alaska Native / American Indian	0
Asian / Pacific Islander	0
Black	13
White	13
Hispanic / Latino	2
Weapons	1
Alaska Native / American Indian	0
Asian / Pacific Islander	0
Black	0
White	0
Hispanic / Latino	1
Currency	1
Alaska Native / American Indian	0
Asian / Pacific Islander	0
Black	1
White	0
Hispanic / Latino	0
Alcohol	3
Alaska Native / American Indian	0
Asian / Pacific Islander	0
Black	2
White	0
Hispanic / Latino	1
Stolen property	0
Alaska Native / American Indian	0
Asian / Pacific Islander	0
Black	0
White	0
Hispanic / Latino	0
Other	8
Alaska Native / American Indian	0
Asian / Pacific Islander	0
Black	2
White	5
Hispanic / Latino	1
Result of the stop	
Verbal warning	0

Verbal warning

6 of 9

Alaska Native / American Indian	0
Asian / Pacific Islander	0
Black	0
White	0
Hispanic / Latino	0
Written warning	5381
Alaska Native / American Indian	51
Asian / Pacific Islander	148
Black	1023
White	2770
Hispanic / Latino	1389
Citation	892
Alaska Native / American Indian	8
Asian / Pacific Islander	15
Black	196
White	364
Hispanic / Latino	309
Written warning and arrest	13
Alaska Native / American Indian	0
Asian / Pacific Islander	0
Black	2
White	8
Hispanic / Latino	3
Citation and arrest	4
Alaska Native / American Indian	0
Asian / Pacific Islander	0
Black	2
White	1
Hispanic / Latino	1
Arrest	0
Alaska Native / American Indian	0
Asian / Pacific Islander	0
Black	0
White	0
Hispanic / Latino	0
Arrest based on	
Violation of Penal Code	8
Alaska Native / American Indian	0
Asian / Pacific Islander	0

7 of 9

	Black	1
	White	5
	Hispanic / Latino	2
Viola	tion of Traffic Law	0
	Alaska Native / American Indian	0
	Asian / Pacific Islander	0
	Black	0
	White	0
	Hispanic / Latino	0
Viola	tion of City Ordinance	0
	Alaska Native / American Indian	0
	Asian / Pacific Islander	0
	Black	0
	White	0
	Hispanic / Latino	0
Outs	tanding Warrant	9
	Alaska Native / American Indian	0
	Asian / Pacific Islander	0
	Black	3
	White	4
	Hispanic / Latino	2
Wae ni	nysical force resulting in bodily inju	ry used during stop?
Yes	Typical to too too and the same of the	0
163	Alaska Native / American Indian	0
	Asian / Pacific Islander	0
	Black	0
	White	0
	Hispanic / Latino	0
	Resulting in Bodily Injury To:	
	Suspect	0
	Officer	0
	Both	0
No	<b></b>	6290
	Alaska Native / American Indian	59
	Asian / Pacific Islander	163
	Black	1223
	सम्बद्ध संस्था परि है है	

White

Hispanic / Latino

8 of 9

3143

1702

### Number of complaints of racial profiling

Total 0
Resulted in disciplinary action 0
Did not result in disciplinary action 0

Comparative Analysis
Use TCOLE's auto generated analysis 
Use Department's submitted analysis

### **Optional Narrative**

N/A

Submitted electronically to the



The Texas Commission on Law Enforcement

### **GROVES POLICE DEPT.**

01. Total Traffic Stops:	6290	
02. Location of Stop:		
a. City Street	6136	97.55%
b. US Highway	0	0.00%
c. County Road	3	0.05%
d. State Highway	85	1.35%
e. Private Property or Other	66	1.05%
03. Was Race known prior to Stop:		
a. NO	5948	94.56%
b. YES	342	5.44%
04. Race or Ethnicity:		
a. Alaska/ Native American/ Indian	59	0.94%
b. Asian/ Pacific Islander	163	2.59%
c. Black	1223	19.44%
d. White	3143	49.97%
e. Hispanic/ Latino	1702	27.06%
05. Gender:		
a. Female	2402	38.19%
i. Alaska/ Native American/ Indian	11	0.17%
ii. Asian/ Pacific Islander	40	0.64%
iii. Black	471	7.49%
iv. White	1330	21.14%
v. Hispanic/ Latino	550	8.74%
b. Male	3888	61.81%
i. Alaska/ Native American/ Indian	48	0.76%
ii. Asian/ Pacific Islander	123	1.96%
iii. Black	752	11.96%
iv. White	1813	28.82%
v. Hispanic/ Latino	1152	18.31%
06. Reason for Stop:		
a. Violation of Law	91	1.45%
i. Alaska/ Native American/ Indian	1	1.10%
	0	0.00%

iii. Black	~ 4	
	24	26.37%
iv. White	48	52.75%
v. Hispanic/ Latino	18	19.78%
b. Pre-Existing Knowledge	14	0.22%
i. Alaska/ Native American/ Indian	0	0.00%
ii. Asian/ Pacific Islander	0	0.00%
iii. Black	5	35.71%
iv. White	7	50.00%
v. Hispanic/ Latino	2	14.29%
c. Moving Traffic Violation	5726	91.03%
i. Alaska/ Native American/ Indian	56	0.98%
ii. Asian/ Pacific Islander	154	2.69%
iii. Black	1104	19.28%
iv. White	2853	49.83%
v. Hispanic/ Latino	1559	27.23%
		7 200/
d. Vehicle Traffic Violation	459	7.30%
i. Alaska/ Native American/ Indian	2	0.44%
ii. Asian/ Pacific Islander	9	1.96%
iii. Black	90	19.61%
iv. White	235	51.20%
v. Hispanic/ Latino	123	26.80%
07. Was a Search Conducted:		
a. NO	6237	99.16%
i. Alaska/ Native American/ Indian	59	0.95%
ii. Asian/ Pacific Islander	163	2.61%
iii. Black	1204	19.30%
iv. White	3117	49.98%
v. Hispanic/ Latino	1694	27.16%
b. YES	53	0.84%
i. Alaska/ Native American/ Indian	0	0.00%
ii. Asian/ Pacific Islander	0	0.00%
iii. Black	19	35.85%
iv. White	26	49.06%
v. Hispanic/ Latino	8	15.09%
08. Reason for Search:		
a. Consent	18	0.29%
ar acreati		

i. Alaska/ Native American/ Indian		0	0.00%
ii. Asian/ Pacific Islander		0	0.00%
iii. Black		3	16.67%
iv. White		11	61.11%
v. Hispanic/ Latino	·	4	22.22%
b. Contraband in Plain View		3	0.05%
i. Alaska/ Native American/ Indian		0	0.00%
ii. Asian/ Pacific Islander		0	0.00%
iii. Black		3	100.00%
iv. White		0	0.00%
v. Hispanic/ Latino		0	0.00%
c. Probable Cause		26	0.41%
ii. Alaska/ Native American/ Indian		0	0.00%
i. Asian/ Pacific Islander		0	0.00%
iii. Black	1.0	13	50.00%
iv. White		11	42.31%
v. Hispanic/ Latino		2	7.69%
d. Inventory		4	0.06%
i. Alaska/ Native American/ Indian		. 0	0.00%
ii. Asian/ Pacific Islander		0	0.00%
iii. Black		0	0.00%
iv. White		2	50.00%
v. Hispanic/ Latino		2	50.00%
e. Incident to Arrest		2	0.03%
i. Alaska/ Native American/ Indian		0	0.00%
ii. Asian/ Pacific Islander		0	0.00%
iii. Black		0	0.00%
iv. White		2	100.00%
v. Hispanic/Latino		0	0.00%
09. Was Contraband Discovered:			0 500/
YES		33	0.52%
i. Alaska/ Native American/ Indian		0	0.00%
Finding resulted in arrest - YES		0	
Finding resulted in arrest - NO		0	2.500/
ii. Asian/ Pacific Islander		0	0.00%
Finding resulted in arrest - YES		0	
Finding resulted in arrest - NO		0	
iii, Black	e e	15	45.45%

The division and the disperse VES	1	
Finding resulted in arrest - YES	14	
Finding resulted in arrest - NO	15	45.45%
iv. White	<b>3</b>	
Finding resulted in arrest NO	12	
Finding resulted in arrest - NO	3	9.09%
v. Hispanic/ Latino	1	
Finding resulted in arrest - YES	2	
Finding resulted in arrest - NO	20	0.32%
b. NO	0	0.00%
i. Alaska/ Native American/ Indian	0	0.00%
i. Asian/ Pacific Islander	4	20.00%
iii. Black	11	55.00%
iv. White	5	25.00%
v. Hispanic/ Latino	_	
10. Description of Contraband:		•
a. Drugs	28	0.45%
i. Alaska/ Native American/ Indian	0	0.00%
ii. Asian/ Pacific Islander	0	0.00%
iii, Black	13	46.43%
iv. White	13	46.43%
v. Hispanic/ Latino	2	7.14%
b. Currency	1	0.02%
i. Alaska/ Native American/ Indian	0	0.00%
ii. Asian/ Pacific Islander	0	0.00%
iii. Black	1	100.00%
iv. White	0	0.00%
v. Hispanic/ Latino	0	0.00%
c. Weapons	1	0.02%
i. Alaska/ Native American/ Indian	0	0.00%
ii. Asian/ Pacific Islander	0	0.00%
iii. Black	0	0.00%
iv. White	0	0.00%
v. Hispanic/ Latino	1	100.00%
d. Alcohol	3	0.05%
i. Alaska/ Native American/ Indian	0	0.00%
ii. Asian/ Pacific Islander	0	0.00%
iii. Black	2	66.67%
iv. White	0	0.00%
IV. VYING		•

e. Stolen Property i. Alaska/ Native American/ Indian ii. Asian/ Pacific Islander iii. Black iv. White v. Hispanic/ Latino f. Other i. Alaska/ Native American/ Indian i. Asian/ Pacific Islander iii. Black iv. White v. Hispanic/ Latino f. Other ii. Alaska/ Native American/ Indian ii. Asian/ Pacific Islander iii. Black iv. White v. Hispanic/ Latino 11. Result of Stop: a. Verbal Warning i. Alaska/ Native American/ Indian ii. Asian/ Pacific Islander iii. Black iv. White v. Hispanic/ Latino 11. Result of Stop: a. Verbal Warning i. Alaska/ Native American/ Indian ii. Asian/ Pacific Islander iii. Black iv. White v. Hispanic/ Latino b. Written Warning v. Hispanic/ Latino b. Written Warning i. Alaska/ Native American/ Indian ii. Asian/ Pacific Islander iii. Black iv. White v. Hispanic/ Latino c. Citation iii. Asian/ Pacific Islander iii. Black v. Hispanic/ Latino c. Citation iii. Asian/ Pacific Islander iii. Alaska/ Native American/ Indian iii. Asian/ Pacific Islander iii. Black v. Hispanic/ Latino c. Citation iii. Asian/ Pacific Islander iii. Alaska/ Native American/ Indian iii. Asian/ Pacific Islander iii. Alaska/ Native American/ Indian iii. Asian/ Pacific Islander iii. Black v. Hispanic/ Latino d. Written Warning and Arrest i. Alaska/ Native American/ Indian iii. Asian/ Pacific Islander iii. Black v. Hispanic/ Latino d. Written Warning and Arrest i. Alaska/ Native American/ Indian iii. Asian/ Pacific Islander iii. Black v. Hispanic/ Latino d. Written Warning and Arrest i. Alaska/ Native American/ Indian iii. Asian/ Pacific Islander	v. Hispanic/ Latino			1	33.33%
i. Alaska/ Native American/ Indian         0           ii. Asian/ Pacific Islander         0           iii. Black         0           iv. White         0           v. Hispanic/ Latino         0           f. Other         8         0.13%           i. Alaska/ Native American/ Indian         0         0.00%           i. Alaska/ Native American/ Indian         0         0.00%           ii. Black         2         25.00%           v. White         5         62.50%           v. Hispanic/ Latino         1         12.50%           11. Result of Stop:         2         2           a. Verball Warning         0         0.00%           ii. Alaska/ Native American/ Indian         0         0           iii. Black         0         0           iv. White         0         0           v. White Warning         5381         85.55%           i. Alaska/ Native American/ Indian         51         0.95%           ii. Alaska/ Native American/ Indian         51         0.95%           ii. Black         1023         19.14%           v. White         2770         51.48%           v. Hispanic/ Latino         1389         25.81%				0	0.00%
iii. Black       0         iv. White       0         v. Hispanic/ Latino       0         f. Other       8       0.13%         i. Alaska/ Native American/ Indian       0       0.00%         i. Asian/ Pacific Islander       0       0.00%         iii. Black       2       25.00%         iv. White       5       62.50%         v. Hispanic/ Latino       1       12.50%         11. Result of Stop:       3       0.00%         i. Alaska/ Native American/ Indian       0       0         ii. Asian/ Pacific Islander       0       0         iii. Black       0       0         iv. White       0       0         v. Hispanic/ Latino       0       0         b. Written Warning       581       85.55%         i. Alaska/ Native American/ Indian       51       0.95%         ii. Asian/ Pacific Islander       148       2.75%         iii. Black       1023       19.01%         v. White       2770       51.48%         v. Hispanic/ Latino       8       0.90%         i. Asian/ Pacific Islander       15       1.66%         ii. Black       196       21.97%	• •			0	
iii. Black       0         iv. White       0         v. Hispanic/ Latino       0         f. Other       8       0.13%         i. Alaska/ Native American/ Indian       0       0.00%         ii. Alasiar/ Pacific Islander       0       0.00%         iii. Black       2       25.00%         iv. White       5       62.50%         v. Hispanic/ Latino       1       12.50%         11. Result of Stop:       3       0         a. Verbal Warning       0       0.00%         i. Alaska/ Native American/ Indian       0       0         ii. Alaska/ Native American/ Indian       5       0         ii. Alaska/ Native American/ Indian       51       0.95%         ii. Alaska/ Native American/ Indian       51       0.95%         iii. Black       1023       19.01%         iv. White       2770       51.48%         v. Hispanic/ Latino       389       25.81%         v. Hispanic/ Latino       389       14.18%         v. White       364       40.81%         v. Hispanic/ Latino       309       34.64%         v. White       364       40.81%         v. Hispanic/ Latino       309 <td></td> <td></td> <td></td> <td>0</td> <td></td>				0	
iv. White v. Hispanic/ Latino f. Other i. Alaska/ Native American/ Indian i. Asian/ Pacific Islander iii. Black iv. White v. Hispanic/ Latino 11. Result of Stop: a. Verbal Warning i. Alaska/ Native American/ Indian ii. Asian/ Pacific Islander iii. Black iv. White 10. O.00% iii. Black iv. White 11. Result of Stop: a. Verbal Warning 12. Sow iii. Black iv. White 13. Alaska/ Native American/ Indian ii. Asian/ Pacific Islander iii. Black iv. White 14. Alaska/ Native American/ Indian iii. Asian/ Pacific Islander iii. Black iv. White 15. Alaska/ Native American/ Indian iii. Asian/ Pacific Islander iii. Black iv. White 16. Alaska/ Native American/ Indian iii. Asian/ Pacific Islander iii. Black iv. White 17. Sow iv. White 18. Alaska/ Native American/ Indian iii. Asian/ Pacific Islander iii. Black iv. White 17. Sow 18. Alaska/ Native American/ Indian iii. Asian/ Pacific Islander iii. Black iv. White 18. Alaska/ Native American/ Indian iii. Asian/ Pacific Islander iii. Black iv. White 19. Citation iii. Alaska/ Native American/ Indian iii. Asian/ Pacific Islander iii. Black iv. White 19. Citation iii. Alaska/ Native American/ Indian iii. Asian/ Pacific Islander iii. Black iv. White 19. Colono iii. Alaska/ Native American/ Indian iii. Asian/ Pacific Islander iii. Black iv. White 19. Colono iii. Asian/ Pacific Islander iii. Black iv. White 19. Colono iii. Asian/ Pacific Islander iii. Black iv. White			•	0	
V. Hispanic/ Latino       0         f. Other       8       0.13%         i. Alaska/ Native American/ Indian       0       0.00%         i. Asian/ Pacific Islander       0       0.00%         iii. Black       2       25.00%         iv. White       5       62.50%         v. Hispanic/ Latino       1       12.50%         11. Result of Stop:       3       2.50%         a. Verbal Warning       0       0.00%         i. Alaska/ Native American/ Indian       0       0         ii. Black       0       0         iv. White       0       0         v. Hispanic/ Latino       0       0         b. Written Warning       581       85.55%         ii. Alaska/ Native American/ Indian       51       0.95%         iii. Black       1023       19.01%         iv. White       2770       51.48%         v. Hispanic/ Latino       89       214.18%         ii. Asian/ Pacific Islander       15       1.68%         iii. Black       196       21.97%         iv. White       364       40.81%         v. Hispanic/ Latino       309       3.46%         d. Written Warning and Arrest </td <td></td> <td></td> <td></td> <td>0</td> <td></td>				0	
f. Other       8       0.13%         i. Alaska/ Native American/ Indian       0       0.00%         i. Asian/ Pacific Islander       0       0.00%         ii. Black       2       25.00%         iv. White       5       62.50%         v. Hispanic/ Latino       1       12.50%         11. Result of Stop:       3       0.00%         a. Verbal Warning       0       0.00%         i. Alaska/ Native American/ Indian       0       0         ii. Black       0       0         iv. White       0       0         v. Hispanic/ Latino       0       0         b. Written Warning       5381       85.55%         i. Alaska/ Native American/ Indian       51       0.95%         ii. Asian/ Pacific Islander       1023       19.01%         iiv. White       2770       51.48%         v. Hispanic/ Latino       1389       25.81%         c. Citation       892       14.18%         i. Alaska/ Native American/ Indian       8       0.90%         ii. Asian/ Pacific Islander       15       1.66%         iii. Black       196       21.97%         iv. White       364       40.81%				0	
i. Alaska/ Native American/ Indian       0       0.00%         i. Asian/ Pacific Islander       0       0.00%         iii. Black       2       25.00%         iv. White       5       62.50%         v. Hispanic/ Latino       1       12.50%         11. Result of Stop:       3       0         a. Verbal Warning       0       0.00%         i. Alaska/ Native American/ Indian       0       0         iii. Black       0       0         iv. White       0       0         v. Hispanic/ Latino       0       0         b. Written Warning       5381       85.55%         i. Alaska/ Native American/ Indian       51       0.95%         iii. Black       1023       19.01%         iv. White       2770       51.48%         v. Hispanic/ Latino       1389       25.81%         c. Citation       892       14.18%         iv. White       364       40.81%         v. Hispanic/ Latino       309       34.64%         d. Written Warning and Arrest       13       0.21%         iv. White       364       40.81%         v. Hispanic/ Latino       309       34.64%         d	·			8	0.13%
i. Asian/ Pacific Islander       0       0.00%         iii. Black       2       25.00%         iv. White       5       62.50%         v. Hispanic/ Latino       1       12.50%         11. Result of Stop:				0	0.00%
iii. Black       2       25.00%         iv. White       5       62.50%         v. Hispanic/ Latino       1       12.50%         11. Result of Stop:	the state of the s			0	0.00%
iv. White       5       62.50%         v. Hispanic/ Latino       1       12.50%         11. Result of Stop:       3       12.50%         a. Verbal Warning       0       0.00%         i. Alaska/ Native American/ Indian       0       0         iii. Black       0       0         iv. White       0       0         v. Hispanic/ Latino       0       0         b. Written Warning       5381       85.55%         i. Alaska/ Native American/ Indian       51       0.95%         ii. Asian/ Pacific Islander       148       2.75%         iii. Black       1023       19.01%         iv. White        2770       51.48%         v. Hispanic/ Latino       1389       25.81%         c. Citation       892       14.18%         ii. Alaska/ Native American/ Indian       8       0.90%         ii. Alaska/ Native American/ Indian       15       1.68%         iii. Black       196       21.97%         iv. White       364       40.81%         v. Hispanic/ Latino       309       34.64%         d. Written Warning and Arrest       13       0.21%         iv. White       36       40.81%     <				2	25.00%
v. Hispanic/ Latino       1       12.50%         11. Result of Stop:				5	62.50%
11. Result of Stop: a. Verbal Warning i. Alaska/ Native American/ Indian ii. Asian/ Pacific Islander iii. Black iv. White v. Hispanic/ Latino b. Written Warning i. Alaska/ Native American/ Indian ii. Asian/ Pacific Islander iii. Black iv. White v. Hispanic/ Latino b. Written Warning i. Alaska/ Native American/ Indian ii. Asian/ Pacific Islander ii. Asian/ Pacific Islander iii. Black iv. White v. Hispanic/ Latino c. Citation i. Alaska/ Native American/ Indian ii. Asian/ Pacific Islander iii. Black iv. White v. Hispanic/ Latino c. Citation i. Alaska/ Native American/ Indian ii. Asian/ Pacific Islander iii. Black iv. White v. Hispanic/ Latino d. Written Warning and Arrest iii. Black iv. White v. Hispanic/ Latino d. Written Warning and Arrest i. Alaska/ Native American/ Indian ii. Asian/ Pacific Islander iii. Black iv. White v. Hispanic/ Latino d. Written Warning and Arrest i. Alaska/ Native American/ Indian ii. Asian/ Pacific Islander ii. Alaska/ Native American/ Indian ii. Asian/ Pacific Islander ii. Alaska/ Native American/ Indian ii. Asian/ Pacific Islander iii. Black iv. White				*	12.50%
a. Verbal Warning i. Alaska/ Native American/ Indian ii. Asian/ Pacific Islander iii. Black iv. White v. Hispanic/ Latino b. Written Warning i. Asian/ Pacific Islander iii. Black iv. White v. Hispanic/ Latino b. Written Warning i. Alaska/ Native American/ Indian ii. Asian/ Pacific Islander iii. Black iv. White v. Hispanic/ Latino c. Citation i. Alaska/ Native American/ Indian ii. Asian/ Pacific Islander iii. Black iv. White v. Hispanic/ Latino c. Citation i. Alaska/ Native American/ Indian ii. Asian/ Pacific Islander iii. Black iii. Black iv. White v. Hispanic/ Latino c. Citation ii. Alaska/ Native American/ Indian ii. Asian/ Pacific Islander iii. Black iv. White v. Hispanic/ Latino d. Written Warning and Arrest i. Alaska/ Native American/ Indian ii. Asian/ Pacific Islander ii. Alaska/ Native American/ Indian ii. Alaska/ Native American/ Indian ii. Asian/ Pacific Islander ii. Alaska/ Native American/ Indian ii. Asian/ Pacific Islander ii. Alaska/ Native American/ Indian ii. Asian/ Pacific Islander iii. Black iii. Black iii. Black iii. Black iv. White	v. hispanic/ Launo				
i. Alaska/ Native American/ Indian ii. Asian/ Pacific Islander iii. Black iv. White v. Hispanic/ Latino b. Written Warning i. Alaska/ Native American/ Indian ii. Asian/ Pacific Islander ii. Asian/ Pacific Islander ii. Asian/ Pacific Islander ii. Asian/ Pacific Islander iii. Asian/ Pacific Islander iii. Asian/ Pacific Islander iv. White v. Hispanic/ Latino c. Citation ii. Alaska/ Native American/ Indian ii. Asian/ Pacific Islander iii. Black iv. White v. Hispanic/ Latino c. Citation iii. Asian/ Pacific Islander iii. Black iiii. Black	11. Result of Stop:				
ii. Asian/ Pacific Islander       0         iii. Black       0         iv. White       0         v. Hispanic/ Latino       0         b. Written Warning       5381       85.55%         i. Alaska/ Native American/ Indian       51       0.95%         ii. Asian/ Pacific Islander       148       2.75%         iii. Black       1023       19.01%         iv. White       2770       51.48%         v. Hispanic/ Latino       1389       25.81%         c. Citation       892       14.18%         i. Alaska/ Native American/ Indian       8       0.90%         ii. Asian/ Pacific Islander       15       1.68%         iii. Black       196       21.97%         iv. White       364       40.81%         v. Hispanic/ Latino       309       34.64%         d. Written Warning and Arrest       13       0.21%         i. Alaska/ Native American/ Indian       0       0.00%         ii. Asian/ Pacific Islander       0       0.00%         iii. Black       2       15.38%         iv. White       8       61.54%         iii. Black       8       61.54%         iv. White       8       61.5	a. Verbal Warning			0	0.00%
iii. Black       0         iv. White       0         v. Hispanic/ Latino       0         b. Written Warning       5381       85.55%         i. Alaska/ Native American/ Indian       51       0.95%         ii. Asian/ Pacific Islander       148       2.75%         iii. Black       1023       19.01%         iv. White       2770       51.48%         v. Hispanic/ Latino       1389       25.81%         c. Citation       892       14.18%         i. Alaska/ Native American/ Indian       8       0.90%         ii. Asian/ Pacific Islander       15       1.68%         iii. Black       196       21.97%         iv. White       364       40.81%         v. Hispanic/ Latino       309       34.64%         d. Written Warning and Arrest       13       0.21%         i. Alaska/ Native American/ Indian       0       0.00%         ii. Asian/ Pacific Islander       0       0.00%         iii. Black       2       15.38%         iv. White       8       61.54%         iv. White       8       61.54%	i. Alaska/ Native American/ Indian			0	
iv. White v. Hispanic/ Latino b. Written Warning i. Alaska/ Native American/ Indian ii. Asian/ Pacific Islander iii. Black iv. White v. Hispanic/ Latino c. Citation i. Alaska/ Native American/ Indian ii. Asian/ Pacific Islander iii. Black v. Hispanic/ Latino c. Citation i. Alaska/ Native American/ Indian ii. Asian/ Pacific Islander iii. Black v. Hispanic/ Latino c. Citation ii. Alaska/ Native American/ Indian ii. Asian/ Pacific Islander iii. Black	ii. Asian/ Pacific Islander			0	
v. Hispanic/ Latino       0         b. Written Warning       5381       85.55%         i. Alaska/ Native American/ Indian       51       0.95%         ii. Asian/ Pacific Islander       148       2.75%         iii. Black       1023       19.01%         iv. White       2770       51.48%         v. Hispanic/ Latino       1389       25.81%         c. Citation       892       14.18%         i. Alaska/ Native American/ Indian       8       0.90%         ii. Asian/ Pacific Islander       15       1.68%         iii. Black       196       21.97%         iv. White       364       40.81%         v. Hispanic/ Latino       309       34.64%         d. Written Warning and Arrest       13       0.21%         i. Alaska/ Native American/ Indian       0       0.00%         ii. Asian/ Pacific Islander       0       0.00%         iii. Black       2       15.38%         iv. White       8       61.54%	iii. Black		•	0	
b. Written Warning i. Alaska/ Native American/ Indian ii. Asian/ Pacific Islander iii. Asian/ Pacific Islander iii. Black iv. White v. Hispanic/ Latino c. Citation i. Alaska/ Native American/ Indian ii. Asian/ Pacific Islander iii. Black iv. White v. Hispanic/ Latino c. Citation ii. Alaska/ Native American/ Indian ii. Asian/ Pacific Islander iii. Black iv. White v. Hispanic/ Latino d. Written Warning and Arrest i. Alaska/ Native American/ Indian ii. Asian/ Pacific Islander iii. Black iii. Alaska/ Native American/ Indian iii. Asian/ Pacific Islander iii. Black iv. White	iv. White			0	
i. Alaska/ Native American/ Indian ii. Asian/ Pacific Islander iii. Black iv. White v. Hispanic/ Latino c. Citation i. Alaska/ Native American/ Indian ii. Asian/ Pacific Islander iii. Black iv. White v. Hispanic/ Latino c. Citation ii. Alaska/ Native American/ Indian iii. Asian/ Pacific Islander iii. Black iv. White v. Hispanic/ Latino d. Written Warning and Arrest i. Alaska/ Native American/ Indian ii. Asian/ Pacific Islander iii. Black iv. White v. Hispanic/ Latino d. Written Warning and Arrest i. Alaska/ Native American/ Indian ii. Asian/ Pacific Islander ii. Black iv. White v. Hispanic/ Latino d. Written Warning and Arrest i. Alaska/ Native American/ Indian ii. Asian/ Pacific Islander ii. Black iv. White	v. Hispanic/ Latino	•		0	
i. Alaska/ Native American/ Indian       51       0.95%         ii. Asian/ Pacific Islander       148       2.75%         iii. Black       1023       19.01%         iv. White       2770       51.48%         v. Hispanic/ Latino       1389       25.81%         c. Citation       892       14.18%         i. Alaska/ Native American/ Indian       8       0.90%         ii. Asian/ Pacific Islander       15       1.68%         iii. Black       196       21.97%         iv. White       364       40.81%         v. Hispanic/ Latino       309       34.64%         d. Written Warning and Arrest       13       0.21%         i. Alaska/ Native American/ Indian       0       0.00%         ii. Asian/ Pacific Islander       0       0.00%         iii. Black       2       15.38%         iv. White       8       61.54%	b. Written Warning	W		5381	85.55%
iii. Black iv. White 2770 51.48% v. Hispanic/ Latino c. Citation i. Alaska/ Native American/ Indian ii. Asian/ Pacific Islander iii. Black iv. White 364 40.81% v. Hispanic/ Latino d. Written Warning and Arrest i. Alaska/ Native American/ Indian ii. Asian/ Pacific Islander iii. Black iv. White v. Hispanic/ Latino d. Written Warning and Arrest i. Alaska/ Native American/ Indian ii. Asian/ Pacific Islander iii. Black iv. White 40.00% iii. Black iv. White 41.000% iii. Black iv. White 42.15.38% iv. White	The state of the s			51	0.95%
iv. White 2770 51.48% v. Hispanic/ Latino 1389 25.81% c. Citation 892 14.18% i. Alaska/ Native American/ Indian 8 0.90% ii. Asian/ Pacific Islander 15 1.68% iii. Black 196 21.97% iv. White 364 40.81% v. Hispanic/ Latino 309 34.64% d. Written Warning and Arrest 13 0.21% i. Alaska/ Native American/ Indian 0 0.00% ii. Asian/ Pacific Islander 0 0.00% iii. Black 2 15.38% iv. White 8 61.54%	ii. Asian/ Pacific Islander			148	2.75%
v. Hispanic/ Latino       1389       25.81%         c. Citation       892       14.18%         i. Alaska/ Native American/ Indian       8       0.90%         ii. Asian/ Pacific Islander       15       1.68%         iii. Black       196       21.97%         iv. White       364       40.81%         v. Hispanic/ Latino       309       34.64%         d. Written Warning and Arrest       13       0.21%         i. Alaska/ Native American/ Indian       0       0.00%         ii. Asian/ Pacific Islander       0       0.00%         iii. Black       2       15.38%         iv. White       8       61.54%	iii. Black			1023	19.01%
c. Citation       892       14.18%         i. Alaska/ Native American/ Indian       8       0.90%         ii. Asian/ Pacific Islander       15       1.68%         iii. Black       196       21.97%         iv. White       364       40.81%         v. Hispanic/ Latino       309       34.64%         d. Written Warning and Arrest       13       0.21%         i. Alaska/ Native American/ Indian       0       0.00%         ii. Asian/ Pacific Islander       0       0.00%         iii. Black       2       15.38%         iv. White       8       61.54%	iv. White			2770	51.48%
c. Citation       892       14.18%         i. Alaska/ Native American/ Indian       8       0.90%         ii. Asian/ Pacific Islander       15       1.68%         iii. Black       196       21.97%         iv. White       364       40.81%         v. Hispanic/ Latino       309       34.64%         d. Written Warning and Arrest       13       0.21%         i. Alaska/ Native American/ Indian       0       0.00%         ii. Asian/ Pacific Islander       0       0.00%         iii. Black       2       15.38%         iv. White       8       61.54%	v. Hispanic/ Latino			1389	25.81%
ii. Asian/ Pacific Islander       15       1.68%         iii. Black       196       21.97%         iv. White       364       40.81%         v. Hispanic/ Latino       309       34.64%         d. Written Warning and Arrest       13       0.21%         i. Alaska/ Native American/ Indian       0       0.00%         ii. Asian/ Pacific Islander       0       0.00%         iii. Black       2       15.38%         iv. White       8       61.54%				892	14.18%
ii. Asian/ Pacific Islander       15       1.68%         iii. Black       196       21.97%         iv. White       364       40.81%         v. Hispanic/ Latino       309       34.64%         d. Written Warning and Arrest       13       0.21%         i. Alaska/ Native American/ Indian       0       0.00%         ii. Asian/ Pacific Islander       0       0.00%         iii. Black       2       15.38%         iv. White       8       61.54%	i. Alaska/ Native American/ Indian			8	0.90%
iii. Black       196       21.97%         iv. White       364       40.81%         v. Hispanic/ Latino       309       34.64%         d. Written Warning and Arrest       13       0.21%         i. Alaska/ Native American/ Indian       0       0.00%         ii. Asian/ Pacific Islander       0       0.00%         iii. Black       2       15.38%         iv. White       8       61.54%	ii. Asian/ Pacific Islander			15	1.68%
iv. White       364       40.81%         v. Hispanic/ Latino       309       34.64%         d. Written Warning and Arrest       13       0.21%         i. Alaska/ Native American/ Indian       0       0.00%         ii. Asian/ Pacific Islander       0       0.00%         iii. Black       2       15.38%         iv. White       8       61.54%				196	21.97%
v. Hispanic/ Latino       309       34.64%         d. Written Warning and Arrest       13       0.21%         i. Alaska/ Native American/ Indian       0       0.00%         ii. Asian/ Pacific Islander       0       0.00%         iii. Black       2       15.38%         iv. White       8       61.54%				364	40.81%
d. Written Warning and Arrest       13       0.21%         i. Alaska/ Native American/ Indian       0       0.00%         ii. Asian/ Pacific Islander       0       0.00%         iii. Black       2       15.38%         iv. White       8       61.54%				309	34.64%
i. Alaska/ Native American/ Indian       0       0.00%         ii. Asian/ Pacific Islander       0       0.00%         iii. Black       2       15.38%         iv. White       8       61.54%				13	0.21%
ii. Asian/ Pacific Islander       0       0.00%         iii. Black       2       15.38%         iv. White       8       61.54%	<del>-</del>			0	0.00%
iii. Black iv. White  2 15.38% 8 61.54%				0	0.00%
iv. White 8 61.54%				2	15.38%
2 22 000/					61.54%
	A STATE OF THE STA	and the second of the second o	and the second s		23.08%

i. Alaska/ Native American/ Indian i. Asian/ Pacific Islander iii. Black iv. White 1 25.00% iv. Hispanic/ Latino 1 25.00% i. Alaska/ Native American/ Indian ii. Asian/ Pacific Islander iii. Black iv. White 2 3 4 0 0 0 0 0 0 0 0 0 0 0 0 0 0 0 0 0 0	e. Citation and Arrest	4	0.06%
iii. Asian/ Pacific Islander       0       0.00%         iii. Black       2       50.00%         iv. White       1       25.00%         v. Hispanic/ Latino       1       25.00%         f. Arrest       0       0.00%         i. Alaska/ Native American/ Indian       0       0         ii. Asian/ Pacific Islander       0       0         iii. Black       0       0         iv. White       0       0         v. Hispanic/ Latino       8       0.13%         1. Alaska/ Native American/ Indian       0       0.00%         ii. Asian/ Pacific Islander       0       0.00%         iii. Black       1       12.50%         v. White       5       62.50%         v. Hispanic/ Latino       2       25.00%         b. Violation of Traffic Law       0       0.00%         ii. Asian/ Pacific Islander       0       0.00%         iii. Black       0       0         v. White       0       0.00%         v. Hispanic/ Latino       0       0.00%         v. White       0       0.00%         v. White       0       0.00%         v. White       0       0.0	•	0	0.00%
iii. Black       2       50.00%         iv. White       1       25.00%         v. Hispanic/ Latino       1       25.00%         f. Arrest       0       0.00%         ii. Alaska/ Native American/ Indian       0       0         iii. Black       0       0         iv. White       0       0         v. Hispanic/ Latino       0       0         12. Arrest Based On:       8       0.13%         i. Alaska/ Native American/ Indian       0       0.00%         ii. Asian/ Pacific Islander       0       0.00%         iii. Black       1       12.50%         v. Hispanic/ Latino       2       25.00%         v. Violation of Traffic Law       0       0.00%         ii. Asian/ Pacific Islander       0       0.00%         ii. Alaska/ Native American/ Indian       0       0.00%         ii. Black       0       0.00%         iv. White       0       0.00%         v. Hispanic/ Latino       0       0.00%         iii. Black       0       0.00%         ii. Asian/ Pacific Islander       0       0.00%         iii. Black       0       0.00%         iv. White	•	0	0.00%
iv. White v. Hispanic/ Latino f. Arrest o. 0.00% f. Arrest i. Alaska/ Native American/ Indian ii. Asian/ Pacific Islander iii. Black iv. White v. Hispanic/ Latino  12. Arrest Based On: a. Violation of Penal Code i. Alaska/ Native American/ Indian ii. Asian/ Pacific Islander iii. Black iv. White v. Hispanic/ Latino  12. Arrest Based On: a. Violation of Penal Code i. Alaska/ Native American/ Indian ii. Asian/ Pacific Islander iii. Black iv. White 5 62.50% v. Hispanic/ Latino b. Violation of Traffic Law i. Alaska/ Native American/ Indian ii. Asian/ Pacific Islander iii. Black iv. White 0 0.00% ii. Alaska/ Native American/ Indian ii. Asian/ Pacific Islander iii. Black iv. White 0 0.00% i. Alaska/ Native American/ Indian ii. Asian/ Pacific Islander iii. Black iv. White 0 0.00% i. Alaska/ Native American/ Indian ii. Asian/ Pacific Islander iii. Black iv. White 0 0.00% ii. Alaska/ Native American/ Indian ii. Asian/ Pacific Islander iii. Black iv. White 0 0.00% ii. Asian/ Pacific Islander iii. Black iv. White 0 0.00% ii. Asian/ Pacific Islander iii. Black iv. White 0 0.00% ii. Asian/ Pacific Islander iii. Black iv. White 0 0.00% ii. Asian/ Pacific Islander iii. Black iv. White 0 0.00% iii. Black iv. White 0 0.00% iii. Black iv. White		2	50.00%
v. Hispanic/ Latino       1       25.00%         f. Arrest       0       0.00%         i. Alaska/ Native American/ Indian       0	•	1	25.00%
f. Arrest i. Alaska/ Native American/ Indian ii. Asian/ Pacific Islander iii. Black iv. White v. Hispanic/ Latino  12. Arrest Based On: a. Violation of Penal Code i. Alaska/ Native American/ Indian ii. Asian/ Pacific Islander iii. Black iv. White v. Hispanic/ Latino  12. Arrest Based On: a. Violation of Penal Code i. Alaska/ Native American/ Indian ii. Asian/ Pacific Islander iv. White v. Hispanic/ Latino b. Violation of Traffic Law i. Alaska/ Native American/ Indian ii. Asian/ Pacific Islander iii. Black iv. White v. Hispanic/ Latino c. Violation of City Ordinance iv. White v. Hispanic/ Latino c. Violation of City Ordinance ii. Alaska/ Native American/ Indian ii. Asian/ Pacific Islander iii. Black iv. White v. Hispanic/ Latino c. Violation of City Ordinance ii. Alaska/ Native American/ Indian ii. Asian/ Pacific Islander iii. Black iv. White v. Hispanic/ Latino d. Outstanding Warrant i. Alaska/ Native American/ Indian ii. Asian/ Pacific Islander iii. Black iv. White v. Hispanic/ Latino d. Outstanding Warrant i. Alaska/ Native American/ Indian ii. Asian/ Pacific Islander iii. Black iv. White v. Hispanic/ Latino d. Outstanding Warrant i. Alaska/ Native American/ Indian ii. Asian/ Pacific Islander iii. Black iv. White		1	25.00%
i. Alaska/ Native American/ Indian ii. Asian/ Pacific Islander iii. Black iv. White v. Hispanic/ Latino  12. Arrest Based On: a. Violation of Penal Code i. Alaska/ Native American/ Indian ii. Asian/ Pacific Islander iii. Black iv. White 5 62.50% v. Hispanic/ Latino 5 62.50% v. Hispanic/ Latino 6 0.00% ii. Asian/ Pacific Law 6 0.00% ii. Asian/ Pacific Islander iii. Black iv. White 7 0.00% iii. Asian/ Pacific Islander iii. Asian/ Pacific Islander iii. Asian/ Pacific Islander iii. Black iv. White v. Hispanic/ Latino c. Violation of City Ordinance i. Alaska/ Native American/ Indian ii. Asian/ Pacific Islander iii. Black iv. White v. Hispanic/ Latino c. Violation of City Ordinance i. Alaska/ Native American/ Indian ii. Asian/ Pacific Islander iii. Black iv. White v. Hispanic/ Latino d. Outstanding Warrant ii. Alaska/ Native American/ Indian ii. Asian/ Pacific Islander iii. Black iv. White v. Hispanic/ Latino d. Outstanding Warrant ii. Alaska/ Native American/ Indian ii. Asian/ Pacific Islander iii. Black iv. White v. Hispanic/ Latino d. Outstanding Warrant i. Alaska/ Native American/ Indian ii. Asian/ Pacific Islander iii. Black iv. White v. Hispanic/ Latino d. Outstanding Warrant i. Alaska/ Native American/ Indian iii. Asian/ Pacific Islander iii. Black iv. White		0	
ii. Asian/ Pacific Islander       0         iii. Black       0         iv. White       0         v. Hispanic/ Latino       0         12. Arrest Based On:       3         a. Violation of Penal Code       8       0.13%         i. Alaska/ Native American/ Indian       0       0.00%         ii. Asian/ Pacific Islander       0       0.00%         iii. Black       1       12.50%         v. Hispanic/ Latino       2       25.00%         b. Violation of Traffic Law       0       0.00%         ii. Asian/ Pacific Islander       0       0.00%         iii. Black       0       0         iv. White       0       0         v. Hispanic/ Latino       0       0         c. Violation of City Ordinance       0       0.00%         i. Alaska/ Native American/ Indian       0       0         ii. Black       0       0         iv. White       0       0         v. Hispanic/ Latino       0       0         d. Outstanding Warrant       9       0.14%         i. Alaska/ Native American/ Indian       0       0         iii. Black       0       0         iv. White		0	
iii. Black iv. White v. Hispanic/ Latino  12. Arrest Based On: a. Violation of Penal Code i. Alaska/ Native American/ Indian iii. Black iv. White b. Violation of Traffic Law i. Alaska/ Native American/ Indian iii. Asian/ Pacific Islander iii. Black iv. White c. Violation of Traffic Law iii. Black iv. White c. Violation of City Ordinance iii. Alaska/ Native American/ Indian iii. Asian/ Pacific Islander iiii. Black iv. White c. Violation of City Ordinance iii. Alaska/ Native American/ Indian iii. Asian/ Pacific Islander iiii. Black iv. White v. Hispanic/ Latino c. Violation of City Ordinance iii. Alaska/ Native American/ Indian iii. Asian/ Pacific Islander iii. Black iv. White v. Hispanic/ Latino d. Outstanding Warrant iii. Alaska/ Native American/ Indian iii. Asian/ Pacific Islander iiii. Black iv. White v. Hispanic/ Latino d. Outstanding Warrant iii. Alaska/ Native American/ Indian iii. Asian/ Pacific Islander iii. Black iv. White v. Hispanic/ Latino d. Outstanding Warrant iii. Alaska/ Native American/ Indian iii. Asian/ Pacific Islander iii. Black iv. White v. Hispanic/ Latino d. Outstanding Warrant iii. Alaska/ Native American/ Indian iii. Asian/ Pacific Islander iiii. Black iv. White		0	
iv. White       0         v. Hispanic/ Latino       0         12. Arrest Based On:       3         a. Violation of Penal Code       8       0.13%         i. Alaska/ Native American/ Indian       0       0.00%         iii. Black       1       12.50%         iv. White       5       62.50%         v. Hispanic/ Latino       2       25.00%         b. Violation of Traffic Law       0       0.00%         i. Alaska/ Native American/ Indian       0       0         iii. Black       0       0         iv. White       0       0.00%         v. Hispanic/ Latino       0       0.00%         i. Alaska/ Native American/ Indian       0       0         ii. Black       0       0         iv. White       0       0.00%         v. Hispanic/ Latino       0       0         d. Outstanding Warrant       9       0.14%         i. Alaska/ Native American/ Indian       0       0.00%         ii. Alaska/ Native American/ Indian       0       0         iii. Black       0       0       0.00%         iv. White       0       0.00%         iii. Alaska/ Native American/ Indian <t< td=""><td></td><td>0</td><td></td></t<>		0	
V. Hispanic/ Latino       0         12. Arrest Based On:       8       0.13%         a. Violation of Penal Code       8       0.13%         i. Alaska/ Native American/ Indian       0       0.00%         ii. Asian/ Pacific Islander       0       0.00%         ii. Black       1       12.50%         v. White       5       62.50%         v. Hispanic/ Latino       0       0.00%         i. Alaska/ Native American/ Indian       0       0         iii. Black       0       0         iv. White       0       0         v. Hispanic/ Latino       0       0         c. Violation of City Ordinance       0       0.00%         i. Alaska/ Native American/ Indian       0       0.00%         ii. Black       0       0         iv. White       0       0         v. Hispanic/ Latino       0       0         d. Outstanding Warrant       9       0.14%         i. Alaska/ Native American/ Indian       0       0         iii. Black       0       0         iv. White       0       0		0	
12. Arrest Based On: a. Violation of Penal Code i. Alaska/ Native American/ Indian ii. Asian/ Pacific Islander iii. Black iv. White 5 62.50% v. Hispanic/ Latino c. Violation of Traffic Law ii. Asian/ Pacific Islander iii. Black iv. White 5 62.50% c. Hispanic/ Latino c. Violation of Traffic Law c. Violation of Traffic Law c. Violation of Traffic Law c. Violation of City Ordinance c. Violation of Traff		0	
a. Violation of Penal Code i. Alaska/ Native American/ Indian i. Alaska/ Native American/ Indian ii. Asian/ Pacific Islander iii. Black iv. White 5 62.50% v. Hispanic/ Latino b. Violation of Traffic Law i. Alaska/ Native American/ Indian ii. Asian/ Pacific Islander iii. Black iv. White v. Hispanic/ Latino c. Violation of City Ordinance i. Alaska/ Native American/ Indian ii. Asian/ Pacific Islander iii. Black iv. White v. Hispanic/ Latino c. Violation of City Ordinance i. Alaska/ Native American/ Indian ii. Asian/ Pacific Islander iii. Black iv. White v. Hispanic/ Latino d. Outstanding Warrant i. Alaska/ Native American/ Indian ii. Asian/ Pacific Islander iii. Black iv. White v. Hispanic/ Latino d. Outstanding Warrant i. Alaska/ Native American/ Indian ii. Asian/ Pacific Islander iii. Black iv. White v. Hispanic/ Latino d. Outstanding Warrant i. Alaska/ Native American/ Indian ii. Asian/ Pacific Islander iii. Black iv. White v. Hispanic/ Islander iii. Alaska/ Native American/ Indian ii. Asian/ Pacific Islander iii. Alaska/ Native American/ Indian ii. Asian/ Pacific Islander iii. Black iv. White	v. Thispanicy Latino	-	
i. Alaska/ Native American/ Indian ii. Asian/ Pacific Islander iii. Asian/ Pacific Islander iv. White v. Hispanic/ Latino b. Violation of Traffic Law i. Alaska/ Native American/ Indian ii. Asian/ Pacific Islander iii. Black iv. White v. Hispanic/ Latino c. Violation of City Ordinance i. Alaska/ Native American/ Indian ii. Asian/ Pacific Islander iii. Black iv. White v. Hispanic/ Latino c. Violation of City Ordinance i. Alaska/ Native American/ Indian ii. Asian/ Pacific Islander iii. Black iv. White v. Hispanic/ Latino d. Outstanding Warrant ii. Alaska/ Native American/ Indian ii. Asian/ Pacific Islander iii. Black iv. White v. Hispanic/ Latino d. Outstanding Warrant i. Alaska/ Native American/ Indian ii. Asian/ Pacific Islander iii. Black iv. White v. Hispanic/ Latino d. Outstanding Warrant i. Alaska/ Native American/ Indian ii. Asian/ Pacific Islander iii. Black iv. White	12. Arrest Based On:		
ii. Asian/ Pacific Islander iii. Asian/ Pacific Islander iii. Black iv. White 5 62.50% v. Hispanic/ Latino 6 Violation of Traffic Law 6 Violation of Traffic Law 7 Violation of Traffic Law 8 Violation of Traffic Islander 8 Violation of Traffic Islander 8 Violation of Traffic Islander 9 Viii. Black 10 Violation of City Ordinance 10 Violation of City Ordinance 11 12.50% 12 25.00% 12 25.00% 12 25.00% 13 25.00% 14 25.00% 15 25.00% 16 25.00% 17 25.00% 18 25.00% 18 25.00% 18 25.00% 19 25.00% 10 20.00% 19 25.	a. Violation of Penal Code	8	0.13%
iii. Black iv. White 5 62.50% v. Hispanic/ Latino c. Violation of Traffic Law ii. Asian/ Pacific Islander iii. Black iv. White 0 c. Violation of City Ordinance i. Alaska/ Native American/ Indian ii. Asian/ Pacific Islander iii. Black iv. White v. Hispanic/ Latino c. Violation of City Ordinance i. Alaska/ Native American/ Indian ii. Asian/ Pacific Islander iii. Black iv. White v. Hispanic/ Latino c. Violation of City Ordinance ii. Asian/ Pacific Islander iii. Asian/ Pacific Islander iii. Black iv. White 0 0 0.00% iv. White 0 0.00% iv. White 0 0.00% iv. Alaska/ Native American/ Indian ii. Asian/ Pacific Islander iii. Black iv. White 0 0.00% iii. Black iii. Black iii. Black iii. Black iv. White	i. Alaska/ Native American/ Indian	0	0.00%
iv. White	ii. Asian/ Pacific Islander	0	0.00%
v. Hispanic/ Latino       2       25.00%         b. Violation of Traffic Law       0       0.00%         i. Alaska/ Native American/ Indian       0       0         ii. Asian/ Pacific Islander       0       0         iii. Black       0       0         iv. White       0       0         v. Hispanic/ Latino       0       0         c. Violation of City Ordinance       0       0.00%         i. Alaska/ Native American/ Indian       0       0         ii. Black       0       0         iv. White       0       0         v. Hispanic/ Latino       0       0         d. Outstanding Warrant       9       0.14%         i. Alaska/ Native American/ Indian       0       0.00%         ii. Asian/ Pacific Islander       0       0.00%         iii. Black       3       33.33%         iv. White       4       44.44%	iii. Black	1	12.50%
b. Violation of Traffic Law  i. Alaska/ Native American/ Indian  ii. Asian/ Pacific Islander  iii. Black  iv. White  v. Hispanic/ Latino c. Violation of City Ordinance i. Alaska/ Native American/ Indian ii. Asian/ Pacific Islander  iii. Black iv. White  v. Hispanic/ Latino d. Outstanding Warrant i. Alaska/ Native American/ Indian ii. Asian/ Pacific Islander iii. Black iv. White v. Hispanic/ Latino d. Outstanding Warrant i. Alaska/ Native American/ Indian iii. Asian/ Pacific Islander iii. Black iv. White v. Hispanic/ Latino d. Outstanding Warrant i. Alaska/ Native American/ Indian iii. Asian/ Pacific Islander iii. Black iv. White	iv. White	5	62.50%
i. Alaska/ Native American/ Indian  ii. Asian/ Pacific Islander  iii. Black  iv. White  v. Hispanic/ Latino c. Violation of City Ordinance i. Alaska/ Native American/ Indian ii. Asian/ Pacific Islander iii. Black iv. White  v. Hispanic/ Latino d. Outstanding Warrant i. Alaska/ Native American/ Indian ii. Asian/ Pacific Islander iii. Black iv. White v. Hispanic/ Latino d. Outstanding Warrant i. Alaska/ Native American/ Indian ii. Asian/ Pacific Islander iii. Black iv. White  4 44.44% iv. White	v. Hispanic/ Latino	2	25.00%
ii. Asian/ Pacific Islander iii. Black iv. White v. Hispanic/ Latino c. Violation of City Ordinance ii. Alaska/ Native American/ Indian iii. Asian/ Pacific Islander iii. Black iv. White v. Hispanic/ Latino d. Outstanding Warrant i. Alaska/ Native American/ Indian ii. Asian/ Pacific Islander v. Hispanic/ Latino d. Outstanding Warrant i. Alaska/ Native American/ Indian iii. Asian/ Pacific Islander iii. Black iv. White 4 44.44% iv. White	b. Violation of Traffic Law	0	0.00%
iii. Black iv. White  v. Hispanic/ Latino c. Violation of City Ordinance i. Alaska/ Native American/ Indian ii. Asian/ Pacific Islander iii. Black iv. White v. Hispanic/ Latino d. Outstanding Warrant i. Alaska/ Native American/ Indian ii. Asian/ Pacific Islander v. Hispanic/ Latino d. Outstanding Warrant i. Alaska/ Native American/ Indian iii. Asian/ Pacific Islander iii. Black iv. White  3 33.33% iv. White	i. Alaska/ Native American/ Indian	 0	
iv. White  v. Hispanic/ Latino  c. Violation of City Ordinance  i. Alaska/ Native American/ Indian  ii. Asian/ Pacific Islander  iii. Black  iv. White  v. Hispanic/ Latino d. Outstanding Warrant i. Alaska/ Native American/ Indian ii. Asian/ Pacific Islander  iii. Black iv. White  v. Hispanic/ Latino d. Outstanding Warrant ii. Alaska/ Native American/ Indian iii. Asian/ Pacific Islander iii. Black iv. White	ii. Asian/ Pacific Islander	0	
v. Hispanic/ Latino       0         c. Violation of City Ordinance       0       0.00%         i. Alaska/ Native American/ Indian       0       0         ii. Asian/ Pacific Islander       0       0         iii. Black       0       0         iv. White       0       0         v. Hispanic/ Latino       0       0         d. Outstanding Warrant       9       0.14%         i. Alaska/ Native American/ Indian       0       0.00%         ii. Asian/ Pacific Islander       0       0.00%         iii. Black       3       33.33%         iv. White       4       44.44%	iii. Black	0	
c. Violation of City Ordinance  i. Alaska/ Native American/ Indian  ii. Asian/ Pacific Islander  iii. Black  iv. White  v. Hispanic/ Latino  d. Outstanding Warrant  i. Alaska/ Native American/ Indian  ii. Asian/ Pacific Islander  iii. Black  iv. White  v. Hispanic/ Latino  d. Outstanding Warrant  i. Alaska/ Native American/ Indian  iii. Asian/ Pacific Islander  iii. Black  iv. White	iv. White	0	
i. Alaska/ Native American/ Indian  ii. Asian/ Pacific Islander  iii. Black  iv. White  v. Hispanic/ Latino d. Outstanding Warrant i. Alaska/ Native American/ Indian iii. Asian/ Pacific Islander  iii. Black iv. White	v. Hispanic/ Latino	0	
ii. Asian/ Pacific Islander  iii. Black iv. White  v. Hispanic/ Latino d. Outstanding Warrant i. Alaska/ Native American/ Indian ii. Asian/ Pacific Islander iii. Black iv. White	c. Violation of City Ordinance	0	0.00%
iii. Asian/ Pacific Islander  iii. Black  iv. White  v. Hispanic/ Latino  d. Outstanding Warrant  i. Alaska/ Native American/ Indian  ii. Asian/ Pacific Islander  iii. Black  iv. White  0  0  0  0  0  0  0  0  0  0  0  0  0	i. Alaska/ Native American/ Indian	0	
iii. Black iv. White  v. Hispanic/ Latino  d. Outstanding Warrant i. Alaska/ Native American/ Indian ii. Asian/ Pacific Islander iii. Black iv. White  0  0  0.00% 3 33.33% 4 44.44%	ii. Asian/ Pacific Islander	0	
v. Hispanic/ Latino       0         d. Outstanding Warrant       9       0.14%         i. Alaska/ Native American/ Indian       0       0.00%         ii. Asian/ Pacific Islander       0       0.00%         iii. Black       3       33.33%         iv. White       4       44.44%	iii. Black	0	
d. Outstanding Warrant       9       0.14%         i. Alaska/ Native American/ Indian       0       0.00%         ii. Asian/ Pacific Islander       0       0.00%         iii. Black       3       33.33%         iv. White       4       44.44%	iv. White	0	
i. Alaska/ Native American/ Indian  ii. Asian/ Pacific Islander  iii. Black  iv. White  0 0.00%  3 33.33%  4 44.44%	v. Hispanic/ Latino	0	
ii. Asian/ Pacific Islander  iii. Black  iv. White  0 0.00%  4 44.44%	d. Outstanding Warrant	9	0.14%
iii. Black iv. White  3 33.33% 4 44.44%	i. Alaska/ Native American/ Indian	0	0.00%
iv. White 4 44.44%	ii. Asian/ Pacific Islander	0	0.00%
iv. White 4 44.44%	iii. Black	3	33.33%
v. Hispanic/ Latino 2 22.22%		4	44.44%
	v. Hispanic/ Latino	2	22.22%

13. Was Physical Force Used:		
a. NO	6290	100.00%
i. Alaska/ Native American/ Indian	59	0.94%
ii. Asian/ Pacific Islander	163	2.59%
iii. Black	1223	19.44%
iv. White	3143	49.97%
v. Hispanic/ Latino	1702	27.06%
b. YES	0	0.00%
i. Alaska/ Native American/ Indian	0	
ii. Asian/ Pacific Islander	0	
iii. Black	0	
iv. White	0	
v. Hispanic/ Latino	0	
b 1. YES: Physical Force Resulting in Bodily Injury to Suspect	0	
b 2. YES: Physical Force Resulting in Bodily Injury to Officer	0	
b 3. YES: Physical Force Resulting in Bodily Injury to Both	0	
14. Total Number of Racial Profiling Complaints Received:	0	

REPORT DATE COMPILED 02/16/2024

# City of Groves <u>Agenda Item Information Form</u>

Council Meeting Date: 2/26/2024 Department: City Manager Agenda Item No.
Title for Item (same as to be placed on Agenda): Deliberate and act on a proposal to conduct a utilities rate analysis.
Party(ies) requesting placement of this item on the agenda: City Manager Kevin Carruth
Submitted to City Manager's Office on: Date: 2/21/24 Time: 2:51 p.m. By: C. THIBODEAUX
Explanation of Item: See attached memo and rate analysis.
Deadline for Approval: Immediately
Staff Recommendation: Approval of this request, as presented.
Alternative (if any) for consideration:
Identify any attachments to this document: Memo to Council, 2/21/24 and rate analysis.
Specific Council Action Requested: None (Information item only)
Signed: Department Head Date: Approved: Lity Manager Date: O261/24
FUNDING (IF APPLICABLE)
Are sufficient funds specifically designated and currently available for this purpose? YES NO If yes, specify account no If no, explain and identify intended funding source:
PAYMENT REQUEST
Amount of requested payment \$ Cumulative total of payments to date for this project/item (if applicable): \$ Balance due for this project/purchase (if applicable): \$
ACTION TAKEN BY COUNCIL
APPROVED: NOT APPROVED: Any follow-up action required? YES NO If yes, explain

### **MEMORANDUM**

To: Mayor and City Council

From: Kevin Carruth, City Manager

Date: February 21, 2024

Re: Proposal to Conduct a Water and Wastewater Rate Analysis



The City's utility system is not only a critical public service but also a critical revenue stream for the City, comprising 30 percent of the total FY 2023-2024 Budget. As an enterprise fund and of all of the functions the City performs, the utility system should be run most like a private sector business. The utility system rate structure should not only support system operations throughout the year but also provide a sinking fund for future capital improvements.

While much has been done in the last few years, the City's utility system has a dire need for capital improvements to overcome inadequate system investment over several decades. Finding a balance between funding these needed improvements and a rate structure that can be sustained by the customer base is a delicate process. Previous rate schedules have been established in-house and with a somewhat imprecise process. As detailed in the accompanying proposal from NewGen Strategies, their process is more comprehensive and sensitive to the complexities of rate-making that we do not have in-house. For a sustained effect, I recommend City Council accept the multi-year pricing proposal of three years with two one-year options.



275 W. Campbell Suite 440 Richardson, TX 75080 Phone: (972) 680-2000

December 1, 2023

Mr. Kevin Carruth
City Manager
City of Groves
3947 Lincoln Avenue
Groves, TX 77619

Subject: Proposal to Conduct Water and Wastewater Rate Analysis

Dear Mr. Carruth:

The City of Groves (City) utilities operate in a complex and ever-evolving landscape to provide public services that are affordable, reliable, and sustainable. At the same time, the pace of change in the utility market is accelerating, directly impacting your ability to provide quality service to your customers. Navigating the challenges of balancing long-term infrastructure investment, maintaining customer satisfaction and overall affordability of rates and charges, and the sheer amount of data available to drive decision making is overwhelming. How do you optimize data analysis to identify and inform the best strategic approach to deliver the right programs, address stakeholder demands, and ensure public trust?

Understanding your community, your organization, and your data are the three essential elements to developing actionable strategies to maximize your future services. NewGen Strategies and Solutions, LLC (NewGen) believes that strategy dictates everything. Our approach works across your data, markets, and communities to provide an integrated view designed to make long-term decisions with confidence. We leverage innovative modeling technology and market expertise in multiple utilities to solve your most complicated issues. Through proactive collaboration, we upgrade or design strategies to ensure they are responsive, transparent, and reliable while paving the way for successful buy-in across all your stakeholders.

We are pleased to submit to you our statement of qualifications to once again perform a more detailed Utility Study and possible future updates for the City. While the enclosure to this letter sets forth our project approach, experience, and qualifications, there are a few key points we would like to stress:

- Operational Insights NewGen makes data operational, resulting in actionable decisions with defensible results. We harness existing and untapped data to optimize operations, develop demand management or water conservation strategies, estimate the impacts of capital investments, and identify the rational nexus underlying rate structure decisions. NewGen has helped our clients recover costs, improve service delivery, and respond to changing market conditions.
- Stakeholder Communication NewGen presents complex concepts by combining visual tools and our training expertise to ensure that our clients gain a deep understanding of how the issues and underlying data drive our recommendations and scenarios. This directly impacts the evaluation of the scenarios we present, streamlines decision making, and successfully obtains buy-in from elected officials, advisory committees, regulatory bodies, utility senior management, and utility customers.
- Expert Credentials NewGen professionals have served as expert witnesses in over 200 regulatory
  and civil proceedings and employs four of the less than twenty Accredited Senior Appraisers (ASA)

Economics | Strategy | Stakeholders | Sustainability www.newgenstrategies.net

certified by the American Society of Appraisers with a public utilities designation in the United States. Every project at NewGen integrates nationally recognized experts and their insights into our analysis and deliverables, which have been pressure tested through the regulatory and civil process to deliver results with confidence. Specific to this engagement, NewGen's proposed Project Manager, Mr. Matthew Garrett, is a former municipal finance director who brings a unique perspective to the engagement, enabling our Project Team to better understand the unique intricacies of communicating and facilitating discussions with the City Council and achieving buy-in from key decision makers. Additionally, our designated Technical Advisor, Mr. Chris Ekrut, is a recognized expert before Rate Regulatory agencies in cost of service and rate design and serves as a speaker in workshops throughout the nation to instruct others in industry-approved cost of service and rate design methodologies.

Demonstrated Performance – The issues being faced by the City are similar to those being faced by NewGen's clients throughout the country. NewGen's Project Team members have successfully completed similar projects to the City's requested services and understand the key issues and challenges facing the City.

### **Project Methodology**

When undertaking a cost of service, rate, or fee study for a municipal utility (enterprise fund), it is important that the participants in the study have a shared vision of the objectives that must be reflected in the study. Our approach to reviewing and evaluating municipal utility rates is governed by the view that the ideal rate structure must satisfy seven criteria:

- Legal and Regulatory Compliance is a prime consideration because rate structures must incorporate
  applicable local, state, and federal statutes.
- 2. Equity requires that rates and charges result in no undue discrimination among customers.
- 3. Efficiency refers to the ability of the rate schedule to encourage wise use of the resources.
- 4. Revenue Adequacy recognizes that rates and fees are cost driven.
- 5. Affordability means the recommended rates must result in bills that are realistically within the ability of customers to pay.
- Sustainability means the objective of the rate methodology is to keep rates low over time, not to merely keep them low for the short-term by omitting or deferring needed expenses.
- 7. Administrative Simplicity recognizes that limits must be placed on the number of customer classes, complexity of the rate schedule, and frequency of billing.

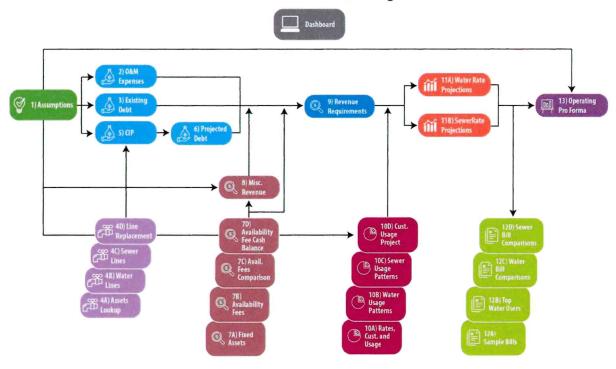
Rate structures must be tailored to community perceptions, realities, and values if the project is to proceed smoothly and timely. Our standard approach to completing a cost of service/rate/fee study is predicated on a four-step process using industry standard methodology that is explicit and replicable, including:

Revenue Requirements: Develop and document the full cost of providing each separate service, including those costs that may not be explicitly identified in the utility's budget (such as the need for repair and replacement).

- Cost of Service: Allocate revenue requirements to customer classes or types of customers and functions based on the cost of providing service, to the extent necessary.
- Financial Plan: Develop a financial plan to fund system revenue requirements considering customer and usage demand forecasts.
- Utility Pricing: Review and evaluation of rate/fee designs based on revenue needs and policy goals
  related to rate design (e.g., encouragement of consumption or conservation, support for economic
  development, affordability, etc.).

A detailed diagram of the type of interactive financial plan/rate analysis models that will be developed for the City is detailed in the diagram below. The schematic depicts the Table of Contents for our typical water and sewer Excel-based financial model, with each linked box representing a schedule/module within the model and the arrows indicating the linked relationship between each module. Every model we develop is fully customized to suit our client's data and needs and is formatted to tie to the client's budgeting and account structures and breakdowns.

#### **Financial Model Schematic Diagram**



### Scope of Services/ Workplan

To meet the City's goals and objectives for this project NewGen will refine, customize, and finalize the work plan with the City upon notice to proceed and reflective of the City's schedule. NewGen approaches each rate study with a focus on three major rate study components as illustrated below. A thorough analysis and understanding of each component is crucial to a rate study and successful rate actions.

City of Groves, TX Proposal to Conduct Water and Wastewater Rate Analysis



In an effort to be concise, a brief overview of the work to be accomplished during each of the tasks is provided below. If desired, NewGen will be glad to provide a more detailed listing for each task. NewGen proposes to conduct this analysis in a timely and efficient manner, with the work laid out in the following phases:

- Phase 1 Determine Water and Wastewater Revenue Requirements
- Phase 2 Design Water and Wastewater Rates
- Phase 3 Report and Presentation
- Phase 4 Financial Model

A brief overview of the work to be accomplished during each of the phases is provided below.

#### Phase 1 — Determine Water and Wastewater Revenue Requirements

In this phase, NewGen will gather the necessary data required to determine the cost of providing utility services to the City's retail customers. Data to be collected will include the City's budgets, audited financial statements, contracts, capital improvement plan, loan documents, water pumpage and usage records, etc. NewGen will plan a meeting with the appropriate City staff in order to ensure our understanding of the goals for the study, review data provided, review relevant system history, and answer questions from City staff.

Once the necessary data has been collected, NewGen will review the historical and projected trends with regard to operations and maintenance (O&M) costs, debt service, capital improvements, usage, etc. NewGen will adjust expenditures as necessary (normalize, annualize, etc.) in order to develop an annual revenue requirement that is representative of the utility's financial needs. Upon completion of this phase, we will have developed a five-year revenue requirement forecast for the utilities, which will reflect the revenue necessary from rates to ensure the financial sustainability of the City.

City of Groves, TX Proposal to Conduct Water and Wastewater Rate Analysis

This will include all O&M expenses, funding for capital programs, debt service and related requirements, financial reserve requirements, and other costs (as appropriate). The funding for capital programs will be developed based on an assessment of the needs for proper renewal and replacement funding to keep the utility in good working condition in addition to any planned major capital projects. Further, NewGen will help the City evaluate the appropriate balance of debt and cash funding for capital projects based on rate impacts.

#### Phase 2 — Design Water and Wastewater Rates

In Phase 2, we will develop a rate structure that will recover the revenue requirement, as defined in Phase 1. In many cases it is the rate structure that will determine whether or not a new set of rates will be accepted by the utility's customers. NewGen's familiarity with the regulatory environment in Texas will ensure that all rate design issues are fully vetted.

Per discussions with City staff, NewGen expects to evaluate a few alternate rate design options, including:

- Review of the current rate structures by class in comparison to market norms and best practices.
- Review and provision of recommendations on cost recovery from residential and non-residential classes consistent with City objectives.

A clear and distinct understanding of the City's overall goals, and contractual commitments, will serve as a basis for the development of the proposed rates. All rate design options will be discussed with City staff to ensure the ultimate recommendations are appropriate and accomplish the City's goals.

#### Phase 3 — Report and Presentation

Upon completion of Phase 2, NewGen will issue a draft report that summarizes our financial analysis, methodology, and rate recommendations. A conference call will be held with the City to discuss any staff recommended changes to the draft report, with a final report issued within one week of receiving the final comments from City staff. A presentation of the final report will then be made by Mr. Garrett to the City Council, including a PowerPoint presentation summarizing our findings and recommendations.

#### Phase 4 - Financial Model

We will develop an easy-to-use dynamic and interactive financial model in Microsoft Excel for the City's future use. Our projects typically involve expert modeling and analysis of the client's rates, revenues, funds, capital and operating expenditures, debt commitments, miscellaneous charges, non-rate fees, and other financial data. In these instances, we employ advanced financial modeling techniques and graphical interfaces to develop sophisticated and flexible financial models to guide the client through operating and financial scenarios, while evaluating the impact of policy assumptions and reserve and capital financing alternatives. Our project teams include consultants with experience in the design, implementation, and execution of solutions utilizing a variety of software systems and coding languages, including Power BI, Visual Basic for Applications (VBA), and Data Analysis Expressions (DAX) if needed.

The model will produce a series of interactive schedules, each of which will address a principal topic (e.g., O&M costs, debt service, demand/usage, cost of service, etc.). Built into the model is a series of summary-level graphics that can be used as stand-alone charts (e.g., average bill by year, total outstanding debt by year, cash balance by year, projected rate increases by year, etc.).

We will develop the model with the ability to import the City's budget directly from a folder on their system to streamline the updating process. Similarly, the model may be configured to import the City's

City of Groves, TX Proposal to Conduct Water and Wastewater Rate Analysis

account and volume data directly from files exported from the City's billing system. The graphic below represents an "import paths" page where the City could upload budget, account, and volume data from a specific location (i.e., file path) on their system.

The functionality of the rate model will be developed to revise critical model inputs and other financial assumptions over a multi-year period as circumstances change. NewGen will also provide training in how to use and maintain the model. The model, combined with training, will enable City staff to readily and easily adjust expenses, revenues, debt financing, capital projects, rates, and other financial assumptions over a multi-year period as circumstances change.

### **Project Team**

NewGen evaluates the needs of each project and responds by assembling a Project Team of knowledgeable professionals who are uniquely qualified to provide the services needed. This Project Team assembled for this engagement includes widely recognized experts in utility cost of service and ratemaking that possess a unique knowledge of regulatory requirements and industry trends as well as best practices to develop utility rates which balance the goals and objectives of the City and its customers. The study will be conducted in compliance with Industry standards and defensible with the State of Texas regulatory authorities.

Matthew Garrett, Managing Partner — Water Practice
PROJECT ROLE: Project Director | LOCATION: Dallas, TX | EMAIL: mgarrett@newgenstrategies.net



Mr. Matthew Garrett, MBA, CGFO, CPM, Managing Partner of NewGen's Water Practice, will serve as Project Manager for this engagement. Mr. Garrett joined NewGen in October 2013. Prior to joining NewGen, he served as the Finance Director for Prosper, Texas for over five years. In that capacity, Matthew oversaw not only the Budget and Accounting functions, but also managed Human Resources, Utility Billing, and outsourced Information Technology contracts.

During his time at NewGen, Matthew has provided a variety of client services including, but not limited to, wholesale and retail cost of service and rate design studies, general fund user fee studies, impact fee credit calculations, strategic utility services planning, economic feasibility studies, valuations, transportation fee design, utility billing system audits, process mapping of operations, stormwater fee models, franchise fee audits, CCN valuations, and litigation support.

Chris Ekrut, Chief Financial Officer
PROJECT ROLE: Technical and QA/QC Advisor | LOCATION: Dallas, TX | EMAIL: cekrut@newgenstrategies.net



Mr. Chris Ekrut, MPA, Chief Financial Officer for NewGen, will serve as the Technical and QA/QC Advisor for this engagement. Chris has been providing consulting services since 2004, with the majority of projects centered in the water and wastewater industry around user/impact fees. He has filed expert witness testimony with regard to cost of service and rate design, as well as provided litigation support before rate regulatory agencies. He has conducted a number of wholesale and retail water and wastewater rate studies, developed water and wastewater rate models, storm water fee models, and assisted in the negotiation and/or litigation involving a number of wholesale water contracts. Chris also serves as an instructor for the national "Fundamentals of Water

Cost of Service and Rate Design" class sponsored by EUCI and as a Faculty Member for the National Association of Regulatory Commissioner's (NARUC) National Rate School.

### Steve Doogue, Senior Consultant

PROJECT ROLE: Lead Analyst | LOCATION: Dallas, TX | EMAIL: sdoogue@newgenstrategies.net



Mr. Steve Doogue joined NewGen as a Consultant in 2021. During his tenure, he has provided financial modeling, financial analyses, and data analytics support, primarily for NewGen's Environmental Practice. Steve obtained an MSc in Development Economics from the University of London. Prior to joining NewGen, Steve spent over ten years as a financial analyst and advisor for central and municipal governments in the United Kingdom.

### Schedule, Rate, and Fees

The estimated start date of this project will be in December 2023, with a scheduled conclusion of July 2024 to align with the City's normal budget schedule. NewGen can adjust the expected dates and the number of meetings if needed to accommodate the City's schedule.

We develop our cost proposals by estimating the number of hours of effort that will be required by key individual/classification of employee and multiplying this number by the standard hourly rate that has been established for each administrative classification of employee. To this estimate of professional fees, we add estimated out-of-pocket expenses (e.g., travel, telephone, printing, express services, etc.) at actual cost, with no profit or overhead added to out-of-pocket expenses.

NewGen proposes a not-to-exceed fee of \$43,500 for Phases I–IV. These prices are inclusive of out-of-pocket expenses and authorizes NewGen to perform the services detailed in this proposal. This pricing reflects up to two (2) on-site meetings, but additional on-site meetings may be conducted at City direction on a time and expense basis.

NewGen's not-to-exceed fees for services will be based on actual hours of services furnished multiplied by NewGen's billing rates as of the date of its monthly invoice. Additional fees for services requested in writing but not included in the above scope will be billed at our hourly rates for services rendered.

We welcome the opportunity to contract with the City for a multi-year period to assist in annual review and updates to utility costs and rates. Should the City desire to contract for a multi-year engagement, NewGen offers the following discounted, fixed-fee pricing for our scope in Phases I-III.

#### Optional Multi-Year Pricing

	Rate Study Update
Year 1	\$37,500
Year 2	\$19,000
Year 3	\$19,000
Year 4 (Optional)	\$20,000
Year 5 (Optional)	\$20,000

NewGen's current hourly billing rates, which will remain in effect through December 31, 2024, are as follows:

### NewGen Strategies and Solutions 2024 Billing Rates

Position	Hourly Billing Rate
Partner	\$265 – \$405
Principal	\$250 - \$405
Senior Manager	\$225 – \$280
Manager	\$195 – \$225
Senior Consultant	\$170 – \$195
Consultant	\$160 - \$170
Administrative Services	\$130

Note: Billing rates are subject to change based on annual reviews and salary increases.



NewGen has been selected through a competitive procurement process by HGACBuy. This contract award allows government entities nationwide to contract our services directly, without the issuance of a request for

proposal (RFP). H-GAC's Cooperative Purchasing Program, known as HGACBuy, is a nationwide procurement service that was established pursuant to Texas' "Interlocal Cooperation Act." The "Act" allows local governments and certain non-profits to use contracts appropriately established by another government entity. Use of the Program for a particular purchase by any government entity is strictly at the discretion of that entity.

### Terms of Engagement

This agreement is subject to cancellation by the City with thirty (30) days prior written notice provided to NewGen. In the event of cancellation, all labor and expense charges incurred by NewGen through the date of cancellation will be considered due at the time notice of cancellation is delivered, regardless of work product and/or engagement status.

By executing this letter, you agree that the services rendered by NewGen will be performed in accordance with instructions or specifications received by the City and will be provided with the degree of skill and judgment exercised by recognized professionals performing services of similar nature and consistent with the applicable industry best practices.

All payments made under this engagement should be remitted to:

NewGen Strategies and Solutions, LLC 275 W Campbell Road, Suite 440 Richardson, Texas 75080

If this letter and its terms and conditions are acceptable, please execute one copy and return to our Richardson, Texas office. If you should have any questions regarding this letter and/or require additional information, please contact me at (972) 675-7699 or via e-mail at <a href="mailto:mgarrett@newgenstrategies.net">mgarrett@newgenstrategies.net</a>.

If the pricing exceeds the City's available resources, or the scope does not meet the City's stated goals and objectives, please feel free to give me a call to discuss how best to amend the proposal to accurately reflect the City's desired scope of work. Again, we greatly appreciate the City's consideration of NewGen for this important engagement, and we look forward to working with you.

Very truly yours,

**NewGen Strategies and Solutions, LLC** 

and the

B23EEBEF79E64D1...
Matthew B. Garrett

Managing Partner, Water Practice

### **AUTHORIZATION**

**CITY OF GROVES, TX** 

Water and Wastewater Rate Study Phases I-IV (\$43,500)

Accepted By:

	Signature	
Printed Name:		Date:
CITY OF GROV	ES, TX	
Water and Wa	stewater Rate Study Phases I–IV with	Multi-Year Option
(Fixed Fee Pric	ing – Year 1 \$37,500, Years 2-3 - \$19,0	000, Optional Years 4-5 \$20,000)
Accepted By:		Title:
	Signature	

Printed Name: \_\_\_\_\_ Date: \_\_\_\_

Title:

## City of Groves Agenda Item Information Form

Council Meeting Date: 2/26/2024 Department: City Manager Agenda Item No.
Title for Item (same as to be placed on Agenda):
Party(ies) requesting placement of this item on the agenda:
Submitted to City Manager's Office on: Date: 2/21/24 Time: 11:30 a.m. By: C. THIBODEAUX
Explanation of Item: See attached memo.
Deadline for Approval: Immediately  Staff Recommendation: Approval of this request, as presented.
Staff Recommendation: Approval of this request, as presented.
Alternative (if any) for consideration:
Identify any attachments to this document: Memo to Council, 2/21/24.
Specific Council Action Requested: None (Information item only) Motion X Ordinance – Number Resolution – Number Other – Specify:
Signed: Department Head Date: Approved: Lity Manager Date: 03/21/24
FUNDING (IF APPLICABLE)
Are sufficient funds specifically designated and currently available for this purpose? YES NO If yes, specify account no If no, explain and identify intended funding source:
PAYMENT REQUEST
Amount of requested payment \$ Cumulative total of payments to date for this project/item (if applicable): \$ Balance due for this project/purchase (if applicable): \$
ACTION TAKEN BY COUNCIL
APPROVED: NOT APPROVED: Any follow-up action required? YES NO If yes, explain

# **MEMORANDUM**

To: Mayor and City Council

From: Kevin Carruth, City Manager

Date: February 21, 2024

Re: RFP & RFQ for ARP Administrative Services



The City of Groves received a \$6.1 million allocation from the American Rescue Plan Act (ARPA) beginning in 2020. A 2020 Texas Community Development Disaster Recovery Grant (TCDDRG) award of \$4.2 million of the \$6.1 million total went to street improvements, and \$750,000 was spent on improving a lift station. The proposed wastewater treatment plant improvements that have been designed and the estimated \$1.8 million in cost is from the Coronavirus Local Fiscal Recovery Fund (CLRF) portion of our ARPA allocation.

Although grant administration is an eligible expense that can be paid for by ARPA funds, the City opted to administer the CLRF project itself as a means to utilize the maximum amount of money for the project. All Federal funds have exacting regulations and other requirements and the speed and uniqueness of the ARPA program meant that many of the rules were being made as the program developed. Indeed, program changes were published as recently as last November.

In reviewing the City's current wastewater treatment project, I am comfortable that our City procurement procedures and state procurement laws have been followed; however, I have become concerned that we may not have met federal procurement regulations, specifically 2 CFR Part 200. If an audit by the federal agency determines that federal procurement regulations were not followed, the City may have to repay or not be reimbursed for project expenses. Because of these concerns, I suspended the RFP for the wastewater treatment plant project. The RFP had already been published but the deadline had not passed and no responses were received.

Because of the potential huge financial risk to the City if the U.S. Government claws back its funding and given the workload in the Finance Department, I think it is prudent to seek a grant administrator to assist the City with the remaining ARPA funds and, if necessary, review any previous projects. If approved, the wastewater treatment plant project will be delayed by approximately eight weeks but we still have plenty of time to meet our December 31, 2024, fund obligation deadline and the December 31, 2025, fund expenditure deadline.

City of Groves

# City of Groves Agenda Item Information Form

Council Meeting Date: 2/26/2024 Department: City Manager Agenda Item No. 5
Title for Item (same as to be placed on Agenda): Deliberate and act on the February 26, 2024 Invoice List.
Party(ies) requesting placement of this item on the agenda:
Submitted to City Manager's Office on: Date: 2/21/24 Time: 11:30 a.m. By: C. THIBODEAUX
Explanation of Item: Approval of the invoices for the City that are above \$5,000.
Deadline for Approval: _Immediately
Staff Recommendation: Approval of the list, as presented.
Alternative (if any) for consideration:
identify any attachments to this document: Invoice approval list.
Specific Council Action Requested: None (Information item only) Motion X Ordinance – Number Other – Specify:
Ordinance – Number Resolution – Number Other – Specify:  Signed: Department Head Date: Approved: City Manager
FUNDING (IF APPLICABLE)
Are sufficient funds specifically designated and currently available for this purpose? YES NO If yes, specify account no If no, explain and identify intended funding source:
PAYMENT REQUEST
Amount of requested payment \$ Cumulative total of payments to date for this project/item (if applicable): \$ Balance due for this project/purchase (if applicable): \$
ACTION TAKEN BY COUNCIL
APPROVED: NOT APPROVED: Any follow-up action required? YES NO If yes, explain

Invoice Approval List - February 26, 2024

Vendor	Description		Amount
1. Burton Accounting, P.L.L.C.	Internal Auditor.	\$	17,450.00
2. Chameleon Industries	Polymer for Water Plant.	\$	32,512.80
3. Fuelman of Lafayette	Gas and diesel for January 2024.	\$	16,300.17
4. Republic Services, Inc.	Sludge disposal for January 2024.	\$	7,961.23
5. Soutex Surveyors, Inc.	Engineering pay request No. IV for surveying plan set, and		
	bidding for the installation of a new screening system and grit		
	classifier. RE: 2021 CLRF ARP Project.	\$	10,050.00
6. Tyler Technologies, Inc.	Incode annual costs.	\$	76,350.21
7. Wathen, DeShong & Juncker, L.L.P.	Interim Bill for FYE 2023 Audit.	\$	15,000.00
	Tota	Ś	175,624.41



### P U R C H A S E O R D E R

City of Groves

PURCHASE ORDER # 09-36666

02/15/2024

ISSUED TO:

VEND #: 01-390121 SHIP TO:

BURTON ACCOUNTING, P.L.L.C.

1281 BRITTMOORE RD

HOUSTON, TX 77043

City of Groves City Hall 3947 Lincoln Avenue Groves, TX 77619

Purchasing Department

UNITS	DESCRIPTION	G/L ACCOUNT		PRICE	AMOUNT
AND MANY AND	**************************************		ann war ann mar mad ann ann anh abh dan abh mar aith mh aith abh abh abh abh abh abh abh abh abh ab	i. After high with main wat whe wide with with outh outh outs out out was now was too too man out out the side was now no	e man aver aver noon was noon voor som men een was vas som som beer ver
0.00	INTERNAL AUDITOR INTERNAL AUDITOR	01 -5-05-06-270	CONTRACT SERVICES	0.00	17,450.00

**RECEIVED** FEB 15 2024 FINANCE

\*\*\* TOTAL \*\*\* 17,450.00

ORDERED BY: LAMAR OZLEY

APPROVED BY: LAMAR OZLEY



# BURTON ACCOUNTING, P.L.L.C. Certified Public Accountants

1281 Brittmoore Rd Houston, TX 77043

Phone: Fax:

713-366-3111 281-597-0184

Date: 01/31/24 Due Date: Due upon receipt Invoice: 11134 Amount: \$17,450.00 Beginning Balance \$0.00 Invoices 17,450.00 City of Groves Receipts 0.00 3947 Lincoln Ave Adjustments 0.00 Service Charges 0.00 Groves, TX 77619 **Amount Due** \$17,450.00

For professional services rendered as follows:

In preparation of 2023 audit schedules

17,000.00

Out-of-pocket expenses

450.00

RECEIVED

FEB 15 2024

**FINANCE** 

Billed Amount

\$17,450.00

**Invoice Total** 

\$17,450.00



www.mburtoncpa.com

info@mburtoncpa.com

Please return this portion with payment. Thank you for your prompt payment.

Invoice: 11134

**Amount Due:** 

\$17,450.00

ID: 1023

Date:

01/31/2024

City of Groves

Due Date: Due upon receipt Payment Amount: \$

409-261-5132

Please make checks payable to Burton Accounting, P.L.L.C., 1281 Brittmoore Rd, Houston, TX 77043

# PURCHASING DOCUMENT FOR QUOTES ONLY

DATE:	February 16, 2024	P.	O. NUMBER	R: 09-36624	
TO: Ke	vin Carruth	F	ROM: Davi	d Molbert	
	Pu	rchase Recor	nmendati	ion	
Recommer	nded Company:	Chameleon Industr	ies		
THE RESERVE OF THE PERSON NAMED IN		Poymer			
	ITEM DESC.		QTY	UNIT COST	TOTAL COS
CI 4727 Ca	tionic Polymer		42,780	\$0.76	\$32,512.8
					\$0.00
					\$0.00
					\$0.00
	* Note: Purchases grea	ter than \$5000.00 Requir	Council approve	al <b>before</b> ordering	\$32,512.80
orymer is ur	e primary coagular	nt used in water trea	URCHASE:		
orymer is th	e primary coagular	nt used in water trea	tment		
Drymer is th	e primary coagular	nt used in water trea	tment		
		nt used in water trea	tment		COST
1. Char	meleon	QUOTE	etment		\$ 0.76
1. Char 2. AOS	meleon Treatment	nt used in water trea	etment	1	\$ 0.76 \$ 0.94
1. Char 2. AOS 3. Bren	meleon Treatment	QUOTE	etment		\$ 0.76 \$ 0.94 \$ 0.00
1. Char 2. AOS 3. Bren 4.	meleon Treatment	QUOTE COMPANY NAME  A COCIVE	etment		\$ 0.76 \$ 0.94 \$ 0.00
1. Char 2. AOS 3. Bren	meleon Treatment	QUOTE COMPANY NAME  A COCIVE	etment		\$ 0.76 \$ 0.94 \$ 0.00
1. Char 2. AOS 3. Bren 4.	meleon Treatment ntag	QUOTE COMPANY NAME  A COCIVE	es		\$ 0.76 \$ 0.94 \$ 0.00 \$
1. Char 2. AOS 3. Bren 4.	meleon Treatment ntag	QUOTE COMPANY NAME  Receive  FEB 4 tl 2074	es		\$ 0.76 \$ 0.94 \$ 0.00 \$
1. Char 2. AOS 3. Bren 4.	meleon Treatment ntag	QUOTE COMPANY NAME  Receive  FEB 4 tl 2074	es		\$ 0.76 \$ 0.94 \$ 0.00 \$
1. Char 2. AOS 3. Bren 4. 5.	meleon  Treatment ntag  E NUMBER:	QUOTE COMPANY NAME  FEB 4 th 2024  FINANCE  11-5-63-02-120	VENDOR	NUMBER:	\$ 0.76 \$ 0.94 \$ 0.00 \$ \$
1. Char 2. AOS 3. Bren 4.	meleon  Treatment ntag  E NUMBER:	QUOTE COMPANY NAME  Receive  FEB 4 tl 2074	VENDOR		\$ 0.76 \$ 0.94 \$ 0.00 \$ \$

(PW Director)

Date Council Approved

Approved by: (City Manager)

FUELMAN		
	VENDOR # 6725	
01-5-02-07-050	\$	-
01-5-31-02-030		4,022.0
01-5-32-02-030		986.7
01-5-33-02-030		123.9
01-5-38-02-030		181.4
01-5-41-02-030		35.2
01-5-42-02-030	\$	167.4
01-5-44-02-030	\$	1,171.8
01-5-45-02-030		-
01-5-46-02-030		828.0
05-5-55-02-030	\$	6,936.2
11-5-63-02-030	\$	78.9
11-5-64-02-030	\$	189.9
11-5-66-02-030	\$	_
11-5-67-02-030	\$	1,578.3
11-5-68-02-030	\$	-
TOTAL	\$	16,300.3
		1/12
		AC 03/12/9
	01-5-02-07-050 01-5-31-02-030 01-5-32-02-030 01-5-33-02-030 01-5-38-02-030 01-5-41-02-030 01-5-42-02-030 01-5-44-02-030 01-5-46-02-030 01-5-63-02-030 11-5-64-02-030 11-5-66-02-030 11-5-67-02-030 11-5-68-02-030	VENDOR # 6725         01-5-02-07-050       \$         01-5-31-02-030       \$         01-5-32-02-030       \$         01-5-38-02-030       \$         01-5-41-02-030       \$         01-5-42-02-030       \$         01-5-44-02-030       \$         01-5-45-02-030       \$         01-5-63-02-030       \$         11-5-63-02-030       \$         11-5-66-02-030       \$         11-5-68-02-030       \$         11-5-68-02-030       \$         11-5-68-02-030       \$

PAID
FEB 1 6 2024
FINANCE



Local Office: Lafayette

For billing questions call: (800) 877-0800

CITY OF GROVES ATTN: JOHN SPIKES 3947 LINCOLN AVE GROVES TX 77619-4604

# **Account Number:**

217874 ---

Please reference account # on all payments

Statement #	NP65910783
Statement Date	02/05/2024
Current Balance	\$16,300.17
Amount Due on 03/06/2024	\$16,300.17

	Customer S	Statement Activity: 1/1/2024	- 1/31/2024	
Previous Statement Balance	Payments & Credits	Purchases & Adjustments	Fees & Charges*	New Balance Due
\$32,103.75	(\$32,103.75)	\$16,300.17	\$1,926.81	\$16,300.17

402,100170	(402) 100110	,	<b>4.0,0</b>		41,020.01	4.0,00	•
<b>Current Activity</b>					*Fees & Charges	is included in Purchase	s & Adjustments
12/30/2023 PAYMENT: Lo Thank You 1/18/2024 PAYMENT: Loo Thank You 2/5/2024 Fleet # 228771 N GROVES	kbox Payment -	\$ \$ \$	(16,714.79) (15,388.96) 16,300.17	Extended N Fraud Prot Monthly Bi Regular Pa	or Rewards Elite Network Pricing tector Fee illing Cycle Fee ackage Fee pt Filing Fee	\$ \$ \$ \$ \$ \$	552.00 36.00 368.00 276.00 551.08 143.73

FEB 16 2024 FINANCE

City of Groves

Page 44



Provided By: Lafayette (800) 877-0800

CITY OF GROVES ATTN: JOHN SPIKES 3947 LINCOLN AVE GROVES TX 77619

### **FLEET MANAGEMENT REPORT**

Account #

217874

FLEET#

228771

Name:

CITY OF GROVES

MATCHING STATEMENT #

NP65910783

Page:

1 of 18

### FLEET MANAGEMENT REPORT FOR 1/1/2024 - 1/31/2024

SUMMARY OF TRANSACTIONS THIS REPORTING PERIOD FOR ALL VEHICLES IN YOUR FLEET

PRODUCT	QUANTITY	BASE PRICE	FED TAX	ST TAX	XAT HTO	OTH CHARGES	TOTAL
UE10	2,734.049	\$6,294.11	\$19.27	\$549.17	\$0.00		\$6,862.55
PE10	8.308	\$24.67	\$0.06	\$1.67	\$0.00		\$26.40
ME10	26.828	\$71.30	\$0.20	\$5.39	\$0.00		\$76.89
UDSL*	2,207.242	\$6,948.52	\$15.68	\$443.32	\$0.00		\$7,407.52
OTHER CHARGES						\$1,926.81	\$1,926.81
Total	4,976.427	\$13,338.60	\$35.21	\$999.55	\$0.00	\$1,926.81	\$16,300.17
					Extended	xempt Filing Fee I Network Pricing and Protector Fee	\$143.73 \$36.00 \$368.00
					Accelera	tor Rewards Elite	\$552.00
					Reg	ular Package Fee	\$551.08
					Monthly	Billing Cycle Fee	\$276.00
						Report Total	\$16,300.17

This report is for information only.

Please see remittance copy on the statement for the total payment amount.

TOTAL MILES: 30,382

\*This diesel fuel does not contain visible evidence of dye.

### **DEPARTMENTAL SUMMARIES**

DEPARTMENT NAME	DEPT NUM	QTY	BASE PRICE	FED TAXES	STATE TAXES	LOCAL TAXES	MAINT/OTH (Non-Fuel)	EXTENDED TOTAL	COUNT
No Department	0	2,676.400	7,066.75	18.95	537.66	0.00	0.00	7,623.36	0
25 - PARKS & RECREATION	724280	72.693	214.80	0.50	14.60	0.00	0.00	229.90	0
31 - POLICE DEPARTMENT	724301	598.565	1,375.91	4.21	120.17	0.00	0.00	1,500.29	4
32 - FIRE DEPARTMENT	724303	239.073	631.45	1.70	48.02	0.00	0.00	681.17	0
46-FACILITIES MAINTENANCE	989365	49.243	111.28	0.33	9.90	0.00	0.00	121.51	0
55 - SOLIDWASTE DEPARTMENT	724297	873.077	2,755.41	6.20	175.37	0.00	0.00	2,936.98	2
63- WATER PLANT	983388	28.208	63.79	0.20	5.66	0.00	0.00	69.65	0
64 - WASTEWATER PLANT	724298	65.105	153.92	0.48	13.07	0.00	0.00	167.47	0
67 - WATER DISTRIBUTION	724299	157.734	393.87	1.10	31.65	0.00	0.00	426.62	0
68 - WASTEWATER COLLECTION	724300	88.810	279.57	0.64	17.84	0.00	0.00	298.05	0
Garage	1256811	127.519	291.85	0.90	25.61	0.00	0.00	318.36	0

### **EXCEPTION CODES:**

- 3 Veh is restricted from purchasing this fuel
- 5 Vehicle has exceeded its cycle fuel limit
- 11 Odometer entry is out of sequence

FEB 16 2024 FINANCE

City of Groves

Page 45



# **FLEET MANAGEMENT REPORT**

Account #

217874

FLEET#

228771

Name:

CITY OF GROVES

MATCHING STATEMENT #

NP65910783

Page:

2 of 18

Transaction Detail for Customer NO. 228771 - CITY OF GROVES; 1/1/2024 - 1/31/20
---

	ent: No De									COLUMN DESCRIPTION OF THE PARTY		
Suppepa	artment: N	lo Sub-Dep	partment				FUE		NET		TOTAL	EXCEP.
DATE	TIME	SITE	DRIVER	Oi	DOMETER	MPG	FUEL TYPE	QTY	NET PRICE	TAXES	AMT	CODE*
2-2019	Ford Expl	orer										
1/02	17:49	556613	Kyle Dotso		44941	5.2	PE10	8.308	2.96890	0.20797	\$26.40	3
1/06	16:14	556613	Kyle Dotso		44991	4.8	<b>UE10</b>	10.500	2.20860	0.20797	\$25.37	
1/08	05:43	556613	Kyle Dotso		45014	3.6	UE10	6.355	2.20770	0.20797	\$15.36	
1/09	06:57	556613	Kyle Dotso		45045	4.7	<b>UE10</b>	6.540	2.20490	0.20797	\$15.79	
1/12	17:08	556613	Kyle Dotso		45109	6.2	UE10	10.275	2.30750	0.20797	\$25.85	
1/14	14:42	556613	Kyle Dotso		45163	5.0	UE10	10.712	2.30860	0.20797	\$26.95	
1/15	16:06	556613	Kyle Dotso		45202	5.6	UE10	6.961	2.30860	0.20797	\$17.52	
1/16	16:30	556613	Kyle Dotso		45239	5.7	UE10	6.530	2.30630	0.20797	\$16.43	
			Supra Page 1997 To									
1/23	07:23	556613	Kyle Dotso		45720	65.7	UE10	7.319	2.30630	0.20797	\$18.41	44
1/26	10:38	556613	Kyle Dotso		45330	0.0	UE10	8.161	2.30850	0.20797	\$20.54	11
1/28	15:54	556738	Kyle Dotso		45407	5.2	UE10	14.785	2.30840	0.20797	\$37.20	
1/30	06:44	556613	Kyle Dotso		45475	7.5	UE10	9.038	2.30690	0.20797	\$22.74	2.
				Miles:	967	10.8		105.484			\$268.56	31 -
		MALL EQ										
01/14	20:07	556741	TRAHAN, C.		7985	0.0	UE10	18.807	2.30770	0.20797	\$47.32	
1/29	09:58	556741	Daniel Cal	-	1	0.0	UE10	3.000	2.31000	0.20797	\$7.55	. 11
				Miles:				21.807			\$54.87	32
6 - DET	2008 CR	OWNE VIC										
01/11	11:55	556741	RICE, KIRK		77348	0.0	UE10	17.283	2.20740	0.20797	\$41.76	11
			5 30 5 95 <b>6</b> 5 90 CO	Miles:				17.283			\$41.76	31
- 2019	Ford Expl	orer										San San
1/03	08:51	556613	Alex Ferre		70303	4.5	UE10	12.909	2.20850	0.20797	\$31.19	
1/06	07:07	556741	Alex Ferre		70407	7.7	UE10	13.509	2.20890	0.20797	\$32.64	
1/09	21:22	556613	Alex Ferre		70478	5.4	UE10	13.202	2.20800	0.20797	\$31.89	
01/11	18:06	556741	Alex Ferre		70623	10.6	UE10	13.711	2.30840	0.20797	\$34.49	
					70744		UE10	17.131	2.30750			
1/18	13:20	556613	Alex Ferre			7.1				0.20797	\$43.10	
1/22	21:13	556741	Alex Ferre		70852	13.0	UE10	8.305	2.30700	0.20797	\$20.89	
1/23	01:56	556613	Alex Ferre		70955	7.2	UE10	14.278	2.30850	0.20797	\$35.93	
1/25	01:59	556613	Justin Wil		71081	9.3	UE10	13.602	2.30850	0.20797	\$34.22	
01/26	03:11	556613	Justin Wil		71202	10.0	UE10	12.049	2.30810	0.20797	\$30.32	
)1/31	18:30	556613	Justin Wil	_	71295	8.9	UE10	10.479	2.40770	0.20797	\$27.41	2.
				Miles:	1050	8.4		129.175			\$322.08	
8 - 2020	0 f-350										5011	7 5
1/03	13:31	556613	STEVE SANC		20794	5.6	UE10	20.169	2.20830	0.20797	\$48.73	CONTROL OF THE PARTY OF THE PAR
1/08	11:06	556613	STEVE SANC		20955	8.8	UE10	18.347	2.20750	0.20797	\$44.32	> -
1/12	14:10	556613	Julian Mel		21079	7.6	UE10	16.247	2.30870	0.20797	\$40.88	month (
1/18	12:54	556613	Julian Mel		21172	7.5	<b>UE10</b>	12.420	2.30840	0.20797	\$31.25	
1/25	13:22	556613	STEVE SANC		21390	8.9	UE10	24.576	2.30790	0.20797	\$61.83	
1/29	08:03	556613	STEVE SANC		5065	0.0	UDSL*	31.401	3.14770	0.20797	\$40E 20	11
, ,, _0	00.00	000070	0.2.20	Miles:	708	7.7		123,160		0.20.0.	\$332.39	144
9 - 2012	2 Ford F35	0										
1/03	11:50	556613	Julian Mel		76471	0.0	UE10	8.272	2.20870	0.20797	\$19.99	11
1/05	10:57	556613	Julian Mel		76563	9.5	UE10	9.649	2.20650	0.20797	\$23.30	
1/03	13:46	556613	Howard Zac		76675	10.1	UE10	11.059	2.21000	0.20797	\$26.73	
01/08	14:00	556613	Howard Zac		76747	9.5	UE10	7.614	2.20780	0.20797	\$18.40	
1/16	14:05	556613	Howard Zac		76826	9.1	UE10	8.721	2.30820	0.20797	\$21.94	
1/22	10:44	556613	Howard Zac		76960	9.0	UE10	14.812	2.30890	0.20797	\$37.27	
1/23	13:28	556613	Howard Zac		77077	11.4	UE10	10.249	2.30750	0.20797	\$25.78	
1/24	13:52	556613	Howard Zac		77159	10.0	UE10	8.207	2.30780	0.20797	\$20.65	
1/29	13:36	556613	Howard Zac		77247	9.5	UE10	9.236	2.30620	0.20797	\$23.23	110
				Miles:	776	9.8		87.819			\$217.29	44
	0 f-350 utili											
1/03	07:32	556613	Brandt Whi		25664	0.0	UE10	37.749	2.20770	0.20797	\$91.19	
1/11	07:15	556613	Kolby Schu		25843	6.3	<b>UE10</b>	28.357	2.20830	0.20797	\$68.51	
	07:44	556613	Kolby Schu		26012	7.2	UE10	23.480	2.30790	0.20797	\$59.07	
1/18												



# FLEET MANAGEMENT REPORT

Account #

217874

FLEET#

228771

Name:

CITY OF GROVES

MATCHING STATEMENT #

NP65910783

Page:

4 of 18

DATE	TIME	SITE	DRIVER	Y	ODOMETER	MPG	FUEL TYPE	QTY	NET PRICE	TAXES	TOTAL AMT	EXCEP CODE*
	- 2017 Ford	The second secon	DICIOLIC		ODOWILTER	IVIIO		Q11	TRIOL	TAKEO	Alli	CODE
01/01	11:26	556741	Richard Po		72787	3.5	UE10	14.923	2.20870	0.20797	\$36.05	
01/02	14:42	556741	Richard Po		72868	7.3	UE10	11.039	2.20850	0.20797	\$26.67	
01/02	09:56	556741	Richard Po		72932	5.6	UE10	11.487	2.20860	0.20797	\$27.76	
01/03	12:31	556741	Richard Po		72986	6.3	UE10	8.539	2.30710	0.20797	\$21.48	
01/14	12:45	556741	Richard Po		73039	5.0	UE10	10.509	2.30850	0.20797	\$26.44	
01/15	15:49	556741	Richard Po		73078	4.6	UE10	8.468	2.30870	0.20797	\$21.31	
01/22	09:17	556741	Richard Po		73153	6.6	UE10	11.298	2.30750	0.20797	\$28.42	
01/23	15:12	556741	Richard Po		73191	3.8	UE10	10.054	2.30850	0.20797	\$25.30	
01/26	17:19	556741	Richard Po		73259	7.2	UE10	9.480	2.30800	0.20797	\$23.86	
01/29	10:41	556741	Richard Po		73353	5.9	UE10	15.853	2.30870	0.20797	\$39.89	
01/31	06:38	556741	Richard Po	-	73460	7.5	UE10	14.195	2.40790	0.20797	\$37.13	21
				Miles:	725	5.8		125.845			\$314.31	317
Unit 12 -	- 2015 Exp	lorer										
01/09	09:18	556741	PHILLIPS,		122190	9.3	UE10	11.312	2.20830	0.20797	\$27.33	
01/17	11:54	927808	PHILLIPS,		122367	11.9	UE10	14.928	2.36800	0.20797	\$38.45	7.
				Miles:	282	10.6		26.240			\$65.78	31-
UNIT 12	- 2020 For	d Exporer										
01/03	18:15	556741	DAVID HANC		23597	7.9	UE10	14.091	2.20780	0.20797	\$34.04	
01/04	22:22	556613	DAVID HANC		23671	8.4	UE10	8.855	2.20780	0.20797	\$21.40	
01/06	22:27	556613	DAVID HANC		23757	7.2	UE10	11.967	2.20860	0.20797	\$28.92	
01/07	18:03	556741	DAVID HANC		23803	6.8	UE10	6.743	2.20670	0.20797	\$16.29	
01/10	07:04	556613	DAVID HANC		23841	3.9	UE10	9.746	2.20810	0.20797	\$23.55	
01/17	06:58	556741	DAVID HANC		23907	5.6	UE10	11.798	2.30800	0.20797	\$29.68	
01/19	08:34	402759	DAVID HANC		23961	5.5	UE10	9.754	2.30880	0.20797	\$24.55	
01/21	12:32	556613	DAVID HANC		24017	4.9	UE10	11.332	2.30760	0.20797	\$28.51	
		556741	DAVID HANC		24094	7.5	UE10	10.291	2.30880	0.20797	\$25.90	
01/25	09:47											
01/27	01:25	556613	DAVID HANC		24160	6.4	UE10	10.274	2.30870	0.20797	\$25.85	44
01/30	15:18	556741	GRAHAM, WA		10000	0.0	UE10	4.634	2.40830	0.20797	\$12.12	31 -
				Miles:	674	6.4		109.485			\$270.81	) ( ).
	2006 CRO		IOHN HIDS		150759	0.0	UE10	10 207	2 20700	0.20707	\$44.22	
01/08 01/29	10:49 12:28	556741 556613	JOHN, HUDS JOHN, HUDS		150758 150988	0.0 12.7	UE10	18.307 18.082	2.20790 2.30780	0.20797 0.20797	\$44.23 \$45.50	
01/29	12.20	550013	JOHN, HUUS	84:1			_ 0=10		2.30760	0.20191		2 .
		D TVD1 00		Miles:	230	12.7		36.389			\$89.73	31 -
		D EXPLOR			E147E	9.0	LIE40	12 EGA	2 20050	0.20707	¢22.70	
01/01	16:23	556741	Christophe		51475 51564	8.9	UE10	13.564	2.20950	0.20797	\$32.78	
01/02	03:25	556613	STEVEN DOD		51564	12.6	UE10	7.051	2.20820	0.20797	\$17.04	
01/02	17:02	556741	Christophe		51573	2.6	UE10	3.422	2.20920	0.20797	\$8.26	
01/03	03:57	556613	STEVEN DOD		51692	15.8	UE10	7.524	2.20630	0.20797	\$18.17	
01/04	17:00	556613	Christophe		51715	5.2	UE10	4.450	2.21120	0.20797	\$10.76	
01/08	07:55	556613	STEVEN DOD		51737	3.9	UE10	5.649	2.20920	0.20797	\$13,65	
01/09	08:09	556613	STEVEN DOD		51799	10.0	UE10	6.196	2.20790	0.20797	\$14.97	177
01/12	06:55	556613	Justin Wil		51839	6.3	UE10	6.387	2.30630	0.20797	\$16.07	CO
01/13	05:57	556613	Justin Wil		51904	10.2	UE10	6.349	2.30590	0.20797	\$15.97	anaral to
01/14	07:58	556613	Justin Wil		51985	9.9	UE10	8.143	2.30630	0.20797	\$20,48	00
01/15	06:38	556613	Justin Wil		52052	10.6	UE10	6.322	2.30620	0.20797	\$15.90	E.
01/15	15:48	556613	Justin Wil		52106	10.3	UE10	5.254	2.31060	0.20797	\$13.23	Carl
01/22	09:04	556613	STEVEN DOD		52199	10.2	UE10	9.114	2.30740	0.20797	\$22,93	Contra
01/26	08:03	556613	STEVEN DOD		52270	6.1	UE10	11.734	2.30780	0.20797	\$29.52	
01/27	06:59	556613	STEVEN DOD		52322	7.7	UE10	6.726	2.30600	0.20797	\$16.92	
01/28	06:20	556613	STEVEN DOD		52439	13.0	UE10	8.991	2.30680	0.20797	\$22.62	
01/29	06:23	556613	STEVEN DOD		52503	9.6	UE10	6.639	2.30610	0.20797	\$16.70	
01/30	06:34	556613	STEVEN DOD		52562	9.4	UE10	6.265	2.30650	0.20797	\$15.76	
				Miles:	1208	9.0		129.780		೯೦ದರ್ಗೆ ನಿ. ಕೆ.ಬಿ	\$321.73	31 -
Unit 42 -	- 2017 Mac	k Garbage	Truck									N. T.
01/22	11:23	556741	Matthew Mc		63808	2.4	UDSL*	48.868	3.14830	0.20797	\$164.01	
		f Groves	:	Miles:	115	2.4		48.868			5164.01 6164.01	755
	City U	. 0.000	•								i age -	



# **FLEET MANAGEMENT REPORT**

Account #

217874

FLEET#

228771

Name:

CITY OF GROVES

MATCHING STATEMENT #

NP65910783

Page:

6 of 18

DATE	TIME	SITE	DRIVER		ODOMETER	MPG	FUEL TYPE	QTY	NET PRICE	TAXES	TOTAL AMT	EXCEPT CODE**
<b>UNIT 88</b>	- 1999 For	d F150										
01/24	14:11	556613	JUSTIN TRE		159908	7.1	UE10	20.394	2.30800	0.20797	\$51.31	
				Miles:	144	7.1		20.394			\$51.31	41 -
UNIT2 -	2011 FORI	F150										14
01/03 01/22	08:46 09:41	556741 556741	MOORE, KEL JOSHUA HI		53342 53589	9.9 12.7	UE10 UE10	18.823 19.481	2.20790 2.30740	0.20797 0.20797	\$45.48 \$49.01	
				Miles:	434	11.3		38.304			\$94.49	32 -
UNIT28 -	-2006 FO	RD F550 F	PATCH TRUCK									
01/19	13:52	556613	Howard Zac		107627	5.8	UDSL*	21.148	3.14830	0.20797	\$70.97	
				Miles:	122	5.8		21.148			\$70.97	44 -
UNIT70 -	- 2010 F15	P/U										
01/12	13:31	556613	Kolby Schu		120574	9.1	UE10	24.334	2.30790	0.20797	\$61.22	
				Miles:	221	9.1		24.334			\$61.22	107
<b>UNIT77</b> -	- 2020 F15	INSPECT	IONS									u.
01/12	14:15	556741	DON PEDRAZ		15538	13.0	UE10	17.065	2.30820	0.20797	\$42.94	
				Miles:	222	13.0		17.065			\$42.94	37-
Dep	partment:						UE10	1547.401			\$3,849.07	
							PE10	8.308			\$26.40	
							ME10	26.828			\$76.89	
							UDSL*	1093.863			\$3,671.00	
						Departme	ent Totals -	2676.400			\$7,623.36	

### SITE LEGEND

SITE#	SITE NAME	ADDRESS	CITY	STATE
402759	Yogi Exxon	6101 Gulfway Dr	Groves	TX
556613	Exxpress Mart #27	3911 Pure Atlantic Rd	Groves	TX
556738	Exxpress Mart #18	2357 Highway 69 N	Nederland	TX
556741	Exxpress Mart #26	5410 W Parkway St	Groves	TX
927808	B&b Mini Mart #2	3301 Cleveland Ave	Groves	TX

PAID FEB 16 2024 FINANCE



# **FLEET MANAGEMENT REPORT**

Account #

217874

FLEET#

228771

Name:

CITY OF GROVES

MATCHING STATEMENT #

NP65910783

Page:

7 of 18

Transaction Detail for Customer NO. 228771 - CITY OF GROVES; 1/1/2024 - 1/31/2024

Department: 25 - PARKS & RECREATION

DATE	TIME	SITE	DRIVER		ODOMETER	MPG	FUEL TYPE	QTY	NET PRICE	TAXES	TOTAL AMT	EXCEPT CODE**
Dodge13	3 - 2001 Do	odge Pick-l	Jp									
01/23 01/26	10:08 07:43	556613 556613	Kolby Schu SAWYER GRE	Miles:	78254 78331 <b>117</b>	7.3 0.0 <b>7.3</b>	UE10 UE10	16.036 0.704 <b>16.740</b>	2.30860 2.31530	0.20797 0.20797	\$40.35 \$1.77 <b>\$42.12</b>	lan
MOWER	74 – 2007	SLOPE MO	OWER	Willes.				10.740			V-12.12	0.1
01/18 01/30	09:46 12:00	556741 556741	Adam Allre Adam Allre		9071 9081	0.4 0.4	UDSL* UDSL*	32.886 23.067	3.14820 3.14820	0.20797 0.20797	\$110.37 \$77.41	Ž.
				Miles:	24	.4	_	55.953			\$187.78	46-
Dep	artment:	25 - PARKS	& RECREATION				UE10	16.740			\$42.12	
							UDSL*	55.953			\$187.78	
						Departme	ent Totals -	72.693			\$229.90	

SITE LEGEND

SITE#	SITE NAME	ADDRESS	CITY	STATE
556613	Exxpress Mart #27	3911 Pure Atlantic Rd	Groves	TX
556741	Exxpress Mart #26	5410 W Parkway St	Groves	TX

FEB 16 2024 FINANCE



# **FLEET MANAGEMENT REPORT**

Account #

217874

FLEET#

228771

Name:

CITY OF GROVES

MATCHING STATEMENT #

NP65910783

Page

8 of 18

Transaction Detail for Customer NO. 228771 - CITY OF GROVES; 1/1/2024 - 1/31/2024

Department: 31 - POLICE DEPARTMENT

							FILE		NET		TOTAL	EXCEP
DATE	TIME	SITE	DRIVER	ODO	WETER	MPG	FUEL TYPE	QTY	NET PRICE	TAXES	AMT	CODE*
1 - 05 FO	ORD EXPE	DITION										
01/04	09:19	556613	JUSTIN TRE		111012	8.0	UE10	15.005	2.20790	0.20797	\$36.25	
01/10	12:10	556613	Garrett Hi		111188	10.1	UE10	17.439	2.20710	0.20797	\$42.13	
01/16	09:55	556613	JUSTIN TRE		111305	8.4	UE10	13.872	2.30830	0.20797	\$34.90	
01/19	12:56	556613	Garrett Hi		111496	9.5	UE10	20.127	2.30790	0.20797	\$50.64	
01/25	07:32	556613	Garrett Hi		111638	10.2	UE10	13.854	2.30840	0.20797	\$34.86	111
				Miles:	746	9.2		80.297			\$198.78	46
UNIT 01 -	- 2020 FOR	RD EXPLO	RER									
01/01	17:59	556741	Macie Berg		50321	11.6	UE10	13.945	2.20800	0.20797	\$33.69	
01/13	02:19	556741	Macie Berg		50531	13.4	UE10	15.698	2.30860	0.20797	\$39.50	
01/17	17:01	556741	Macie Berg		50569	5.9	UE10	6.443	2.30640	0.20797	\$16.21	
01/20	07:44	556741	Macie Berg		50717	10.7	UE10	13.865	2.30870	0.20797	\$34.89	
01/24	10:18	556741	Macie Berg		50821	7.8	UE10	13.257	2.30820	0.20797	\$33.35	
01/25	16:53	556741	Macie Berg		50957	11.7	UE10	11.603	2.30890	0.20797	\$29.20	
				Miles:	798	10.2	-	74.811			\$186.84	31 -
UNIT 09 -	- 2020 FOI	RD EXPLO	RER									
01/04	06:43	556741	ALEX THIBO		63059	0.0	UE10	16.577	2.20850	0.20797	\$40.06	11
01/09	21:04	556613	<b>RUDY GUERR</b>		62321	0.0	UE10	13.089	2.20800	0.20797	\$31.62	11
01/13	18:22	927808	<b>RUDY GUERR</b>		63388	71.1	UE10	15.000	2.36800	0.20797	\$38.64	
01/15	02:16	556613	<b>RUDY GUERR</b>		63900	39.2	UE10	13.058	2.30890	0.20797	\$32.86	
01/17	00:34	402759	<b>RUDY GUERR</b>		63789	0.0	UE10	15.764	2.30910	0.20797	\$39.67	11
01/19	03:49	402759	ALEX THIBO		63954	10.8	UE10	15.260	2.30870	0.20797	\$38.40	
01/20	22:05	402759	ALEX THIBO		64098	10.0	UE10	14.355	2.30860	0.20797	\$36.12	
01/23	22:59	945888	RUDY GUERR		64523	29.5	UE10	14.416	2.35850	0.20797	\$36.99	
01/25	22:38	402759	ALEX THIBO		64401	0.0	UE10	15.068	2.36860	0.20797	\$38.82	11
01/27	23:22	402759	RUDY GUERR		64558	10.7	UE10	14.708	2.40890	0.20797	\$38.48	
01/31	20:46	402759	ALEX THIBO		64729	11.2	UE10	15.247	2.40770	0.20797	\$39.88	2.
.,				Miles:	2641	26.1		162.542			\$411.54	51 -
Unit 6 - 2	22 Explore	r										
01/03	14:37	556741	Jennifer M		17879	7.1	UE10	15.483	2.20820	0.20797	\$37.41	
01/06	09:11	556613	Jennifer M		17969	6.3	UE10	14.212	2.20870	0.20797	\$34.34	
01/10	20:19	556613	Jennifer M		18065	6.7	UE10	14.274	2.20890	0.20797	\$34.49	
01/12	00:14	556613	Jennifer M		18219	9.9	UE10	15.479	2.30830	0.20797	\$38.95	
01/13	18:21	556613	Laranda Pi		18306	8.2	UE10	10.546	2.30800	0.20797	\$26.53	
01/15	00:46	556613	Laranda Pi		18402	9.6	UE10	9.953	2.30890	0.20797	\$25.05	
01/17	20:29	556613	Jennifer M		18479	5.4	UE10	14.327	2.30820	0.20797	\$36.05	were the same of
01/19	20:23	556613	Jennifer M		18598	8.0	UE10	14.938	2.30820	0.20797	\$37.58	B
01/13	04:13	556613	Jennifer M		18773	11.7	UE10	14.970	2.30930	0.20797	\$37.67	d
01/21	10:39	556613	Jennifer M		18887	8.1	UE10	14.048	2.30780	0.20797	\$35.34	
01/25		556613	Laranda Pi		18972	8.2	UE10	10.376	2.30820	0.20797	\$26.11	controllo
	19:11	556613			19088	11.7	UE10	9.915	2.40850	0.20797	\$25.94	$\varphi$
01/30	19:25	550013	Laranda Pi	Miles:	1319	8.4	_ 0610 _	158.521	2.40000	0.20131	\$395,46	3室
Unit 9	22 Evaloro			MIICO.	1019	0.4		100.021				13
01/01	22 Explore 11:34	556613	Joshua Lyn		11207	8.8	UE10	14.089	2.20810	0.20797	\$34.04	
01/01	07:37	556613	Joshua Lyn		11239	6.6	UE10	4.815	2.20980	0.20797	\$11.63	
					11313	11.4	UE10	6.463	2.20800	0.20797	\$15.62	
01/08	18:19	556613	Joshua Lyn				UE10	9.393	2.30700	0.20797	\$23.63	
01/09	22:47	402759	Joshua Lyn		11397	8.9						
01/13	20:54	556613	Joshua Lyn		11508	9.6	UE10	11.567	2.30830	0.20797	\$29.10	
01/15	01:34	556613	Joshua Lyn		11649	11.9	UE10	11.832	2.30730	0.20797	\$29.76	
01/17	05:13	556613	Joshua Lyn		11747	7.3	UE10	13.385	2.30860	0.20797	\$33.68	
01/27	01:54	556741	Joshua Lyn		11873	9.1	UE10	13.822	2.30790	0.20797	\$34.77	
01/28	22:45	556613	Joshua Lyn		12035	11.4	UE10	14.179	2.30830	0.20797	\$35.68	
01/30	00:44	402759	Joshua Lyn		12163	11.4	UE10	11.234	2.40790	0.20797	\$29.38	
	~~ ~~	402759	Joshua Lyn		12304	12.1	UE10	11.615	2.40810	0.20797	\$30.38	
01/31	02:38	402733	Joshua Lym	-	12304	14.1	_ 0_10 _	122.394			\$307.67	51-

Department: 31 - POLICE DEPARTMENT

UE10 598.565

\$1,500.29



# **FLEET MANAGEMENT REPORT**

Account #

217874

FLEET#

228771

Name:

CITY OF GROVES

MATCHING STATEMENT #

NP65910783

Page:

10 of 18

Transaction Detail for Customer NO. 228771 - CITY OF GROVES; 1/1/2024 - 1/31/2024

Department:	32 - FIRE	DEPARTMENT	

DATE	TIME	SITE	DRIVER		ODOMETER	MPG	FUEL TYPE	QTY	NET PRICE	TAXES	TOTAL AMT	EXCEPT CODE**
2022 F1	50 – Unit 10	03										
01/05 01/16 01/23	11:04 11:22 08:58	556613 556613	Steven Esq Steven Esq Steven Esq	Miles:	12484 12614 12779 <b>535</b>	15.7 9.0 11.5 <b>12.1</b>	UE10 UE10 UE10	15.285 14.379 14.384 <b>44.048</b>	2.20810 2.30820 2.30810	0.20797 0.20797 0.20797	\$36.93 \$36.18 \$36.19 <b>\$109.30</b>	33 -
2022 F25	50 – Rescu	e 37										
01/03 01/08 01/18 01/24 01/28	16:41 15:44 15:37 13:58 10:51	556613 556613 556613 556613 556741	Cole White TRAHAN, C. Cole White Cole White HADEN GROV		7767 7871 8081 8191 8277	6.6 6.8 14.4 6.2 5.6	UE10 UE10 UE10 UE10 UE10	16.876 15.253 14.620 17.790 15.459	2.20730 2.20880 2.30850 2.30750 2.30870	0.20797 0.20797 0.20797 0.20797 0.20797	\$40.77 \$36.86 \$36.78 \$44.76 \$38.90	31
11-44	0040 5450	VI 4 - 1 - 1 - 1		Miles:	622	7.9		79.998			\$198.07	52-
01/22	10:33	XLt pick up 556741	HADEN GROV		58658	11.9	UE10	14.584	2.30800	0.20797	\$36.69	
01/22	10.33	556741	HADEN GROV	Miles:	173	11.9	_ 0210 _	14.584	2.30000	0.20191	\$36.69	21
UNIT#3	- 2012 PIE	RCE PUMP	PER									20
01/03 01/15 01/24	17:00 10:39 14:27	556741 556741 556741	SHEPPARD, SHEPPARD, Cole White	Miles:	22248 22302 22400 <b>205</b>	2.5 2.1 3.4 2.7	UDSL* UDSL* UDSL*	21.037 25.452 28.865 <b>75.354</b>	3.14830 3.14870 3.14810	0.20797 0.20797 0.20797	\$70.60 \$85.43 \$96.88 <b>\$252.91</b>	31
UNIT# 5	- 2012 PIF	RCE PUMF	PER	Wilco.	200	PARKET		70.004			Ψ202.01	
01/22	10:01	556613	HADEN GROV	Miles:	23703 <b>57</b>	2.3 2.3	UDSL*	25.089 <b>25.089</b>	3.14800	0.20797	\$84.20 <b>\$84.20</b>	32_
Dep	partment:	32 - FIRE D	EPARTMENT		· · · · · · · · · · · · · · · · · · ·	Departme	UE10 UDSL* ent Totals -	138.630 100.443 239.073			\$344.06 \$337.11 \$681.17	

SITE LEGEND

SHELEC	JEND			
SITE#	SITE NAME	ADDRESS	CITY	STATE
556613	Exxpress Mart #27	3911 Pure Atlantic Rd	Groves	TX
556741	Exxpress Mart #26	5410 W Parkway St	Groves	TX



# **FLEET MANAGEMENT REPORT**

Account #

217874

FLEET#

228771

Name:

CITY OF GROVES

MATCHING STATEMENT #

NP65910783

Page

11 of 18

Transaction Detail for Customer NO. 228771 - CITY OF GROVES; 1/1/2024 - 1/31/2024

Department: 46-FACILITIES MAINTENANCE

DATE	TIME	SITE	DRIVER		ODOMETER	MPG	FUEL TYPE	QTY	NET PRICE	TAXES	TOTAL AMT	EXCEPT CODE**
17 - 05 F	ORD EXP	EDITION										
01/05	09:22	293981	MOBLEY, MI		113665	9.7	UE10	10.426	2.20700	0.20797	\$25.18	
01/11	09:27	556741	MOBLEY, MI		113820	11.6	UE10	13.325	2.20790	0.20797	\$32.19	
01/22	09:47	556741	MOBLEY, MI		113952	8.9	UE10	14.775	2.30860	0.20797	\$37.18	
01/25	14:00	556613	MOBLEY, MI		114086	12.5	UE10	10.717	2.30850	0.20797	\$26.96	
				Miles:	522	10.7		49.243			\$121.51	410-
Dep	artment:	46-FACILIT	IES MAINTENAN	ICE			UE10	49.243			\$121.51	
						Departme	nt Totals -	49.243			\$121.51	

SITE LEGEND

SITE#	SITE NAME	ADDRESS	CITY	STATE
293981	Exxpress Mart 19	2920 Jimmy Johnson	Port Arthur	TX
556613	Exxpress Mart #27	3911 Pure Atlantic Rd	Groves	TX
556741	Exxpress Mart #26	5410 W Parkway St	Groves	TX

PAID
FEB 16 2024
FINANCE



# **FLEET MANAGEMENT REPORT**

Account #

217874

FLEET#

228771

Name:

MATCHING STATEMENT #

CITY OF GROVES NP65910783

Page:

12 of 18

Transaction Detail for Customer NO. 228771 - CITY OF GROVES; 1/1/2024 - 1/31/2024

Department: 55 - SOLIDWASTE DEPARTMENT

		o Sub-Dep	- Continuent								TOTAL	
DATE	TIME	SITE	DRIVER	(	ODOMETER	MPG	FUEL TYPE	QTY	NET PRICE	TAXES	TOTAL AMT	EXCEPT CODE**
Unit 44 -	2023 Auto	car										
01/02	09:12	556741	BULLOCK M		12624	2.3	UDSL*	41.453	3.14790	0.20797	\$139.12	
01/03	09:12	927808	<b>BULLOCK M</b>		12701	3.2	UE10	23.992	3.30820	0.20797	\$84.36	3
01/04	09:41	556741	BULLOCK M		1271	0.0	UDSL*	48.858	3.14810	0.20797	\$163.97	
01/05	11:43	556741	BULLOCK M		12895	0.0	UDSL*	46.065	3.14820	0.20797	\$154.60	
01/08	12:09	556741	<b>BULLOCK M</b>		12974	2.2	UDSL*	36.333	3.14760	0.20797	\$121.93	
01/09	12:12	556741	<b>BULLOCK M</b>		13026	2.1	UDSL*	25.145	3.14770	0.20797	\$84.38	
01/11	08:38	556741	BULLOCK M		13122	4.0	UDSL*	23.735	3.14810	0.20797	\$79.65	
01/12	11:01	556613	BULLOCK M		13187	1.8	UDSL*	35.807	3.14800	0.20797	\$120.17	
01/16	13:43	556741	BULLOCK M		13260	1.7	UDSL*	44.004	3.14810	0.20797	\$147.68	
01/19	07:38	556741	BULLOCK M		13364	2.5	UDSL*	41.589	3.14770	0.20797	\$139.57	
01/22	09:04	556741	BULLOCK M		13446	1.6	UDSL*	50.123	3.14810	0.20797	\$168.21	
01/23	12:05	556741	BULLOCK M		13537	2.4	UDSL*	37.884	3.14800	0.20797	\$127.14	
01/25	08:16	556741	BULLOCK M		13598	2.0	UDSL*	29.931	3.14790	0.20797	\$100.45	
01/29	08:31	556741	BULLOCK M		13686	2.2	UDSL*	40.919	3.14820	0.20797	\$137.33	
01/30	09:35	927808	BULLOCK M		13728	2.2	UE10	19.399	3.30790	0.20797	\$68.21	3
01/31	12:55	556741	BULLOCK M		13825	1.8	UDSL*	54.156	3.14810	0.20797	\$181.75	_
01/01	12.00	330741	DOLLOOK W	Miles:	1102	2.3	_ ODOL _	599,393	3.14010	0.20131	\$2018.52	55_
	2004 ===			wiles.	1102	2.3		399.393			\$2010.32	
		EIGHTLINE										
01/02	13:38	556613	PATE, WAYN		41511	3.4	UDSL*	26.134	3.14800	0.20797	\$87.70	
01/04	09:42	556613	PATE, WAYN		41599	3.0	UDSL*	28.974	3.14800	0.20797	\$97.24	
01/05	10:10	556741	PATE, WAYN		41694	4.1	UDSL*	23.408	3.14810	0.20797	\$78.55	
01/09	08:36	556613	PATE, WAYN		41776	3.5	UDSL*	23.382	3.14820	0.20797	\$78.47	
01/10	13:46	556613	PATE, WAYN		41872	3.5	UDSL*	27.292	3.14780	0.20797	\$91.59	
01/12	09:08	556741	PATE, WAYN		41920	3.3	UDSL*	14.518	3.14850	0.20797	\$48.72	
01/16	14:54	556613	PATE, WAYN		41999	3.3	UDSL*	23.727	3.14790	0.20797	\$79.62	
01/18	09:15	556613	PATE, WAYN		42093	3.3	UDSL*	28.666	3.14830	0.20797	\$96.20	
01/19	10:42	556741	PATE, WAYN		42178	4.1	UDSL*	20.890	3.14790	0.20797	\$70.10	
01/23	12:08	556613	PATE, WAYN		42278	3.4	UDSL*	29.770	3.14850	0.20797	\$99.92	
01/25	11:56	556741	PATE, WAYN	_	42385	4.0	_ UDSL* _	26.923	3.14790	0.20797	\$90.35	
				Miles:	962	3.5		273.684			\$918.46	55-
Dep	artment:	55 - SOLID	WASTE DEPARTM	ENT			UE10	43.391			\$152.57	
-							UD\$L*	829.686			\$2,784.41	
						Departme	nt Totals -	873.077			\$2,936.98	
SITE LEC	SEND											
SITE #	SITE N	AME			ADDRESS				CITY			STATE
556613		s Mart #27			3911 Pure At	lantic Rd			Groves			TX
556741		s Mart #26			5410 W Park				Groves			TX
222/41												

PAID

FEB 1 6 2024

FINANCE

City of Groves Page 53



# **FLEET MANAGEMENT REPORT**

Account #

217874

FLEET#

228771

Name:

CITY OF GROVES

MATCHING STATEMENT #

NP65910783

Page:

13 of 18

Transaction Detail for Customer NO. 228771 - CITY OF GROVES; 1/1/2024 - 1/31/2024

Department: 63- WATER PLANT

DATE	TIME	SITE	DRIVER		ODOMETER	MPG	FUEL TYPE	QTY	NET PRICE	TAXES	TOTAL AMT	EXCEPT CODE**
UNIT100	- 2015 F1	00										
01/02	10:45	556613	MOLBERT D		35953	13.3	UE10	13.204	2.20840	0.20797	\$31.90	
01/19	09:29	556613	MOLBERT D		36167	14.3	UE10	15.004	2.30810	0.20797	\$37.75	
0 11 10	100			Miles:	389	13.8		28.208			\$69.65	103.
Dep	partment:	3- WATER	PLANT				UE10	28.208			\$69.65	<u> </u>
						Departme	nt Totals -	28.208			\$69.65	

SITE#	SITE NAME	ADDRESS	CITY	STATE
556613	Exxpress Mart #27	3911 Pure Atlantic Rd	Groves	TX

PAID FEB 16 2024 FINANCE



# **FLEET MANAGEMENT REPORT**

Account #

217874

FLEET#

228771

Name:

CITY OF GROVES

MATCHING STATEMENT #

NP65910783

Page:

14 of 18

Transaction Detail for Customer NO. 228771 - CITY OF GROVES; 1/1/2024 - 1/31/2024

Department:	64 -	WAST	EWAT	ER F	LANT

DATE	TIME	SITE	DRIVER	(	DOMETER	MPG	FUEL TYPE	QTY	NET PRICE	TAXES	TOTAL AMT	EXCEPT CODE**
WAST	TE WATER	RMISC										
01/29 01/31	07:55 13:16	556613 927808	SELTZEN, C FOSTER, DO	Miles:	7 10 <b>10</b>	0.5 0.3	UE10 UE10	15.028 8.693 <b>23.721</b>	2.30770 2.50780	0.20797 0.20797	\$37.81 \$23.61 <b>\$61.42</b>	1 -//
101 - 20	19 Ford F1	150		Wiles.		L. Con		20.721			ψ01.42	64 -
01/10 01/19 01/29	09:55 12:03 07:53	927808 927808 556613	FOSTER, DO SELTZEN, C SELTZEN, C		25850 26023 26137	10.8 11.4 12.4	UE10 UE10 UE10	17.104 15.122 9.158	2.36790 2.36810 2.30730	0.20797 0.20797 0.20797	\$44.06 \$38.95 \$23.04	
				Miles:	471	11.5		41.384			\$106.05	104-
Dep	artment:	64 - WASTI	EWATER PLANT				UE10	65.105			\$167.47	
						Departme	ent Totals -	65.105			\$167.47	

SITE LEGEND

O				
SITE#	SITE NAME	ADDRESS	CITY	STATE
556613	Exxpress Mart #27	3911 Pure Atlantic Rd	Groves	TX
927808	B&b Mini Mart #2	3301 Cleveland Ave	Groves	TX

FEB 16 2024 FINANCE



### **FLEET MANAGEMENT REPORT**

MATCHING STATEMENT #

Account #

217874

FLEET#

228771

Name:

CITY OF GROVES

Page:

15 of 18

NP65910783

Transaction Detail for Customer NO. 228771 - CITY OF GROVES; 1/1/2024 - 1/31/2024

Department: 67 - WATER DISTRIBUTION

SubDep	artment: N	o Sub-Dep	partment									
DATE	TIME	SITE	DRIVER		ODOMETER	MPG	FUEL TYPE	QTY	NET PRICE	TAXES	TOTAL AMT	EXCEPT CODE**
34 - FLA	TBED											
01/10	13:29	556613	Julian Mel		65766	8.2	UDSL*	16.510	3.14840	0.20797	\$55.41	
				Miles:	136	8.2	_	16.510			\$55.41	44 -
Komatsı	u 35 – 67											
01/04 01/18 01/24 01/28	07:32 07:48 07:32 11:38	556613 556613 556613	Corey Burt Corey Burt Brandt Whi Kolby Schu		150 100 4955 4964	0.0 0.0 0.0 1.9	UDSL* UDSL* UDSL* UDSL*	4.840 4.204 5.466 4.760	3.14880 3.14940 3.15040 3.15130	0.20797 0.20797 0.20797 0.20797	\$16.24 \$14.11 \$18.35 \$15.98	
			, ,,,,,,,,,,,,,,,,,,,,,,,,,,,,,,,,,,,,,	Miles:	9	1.9	-	19.270			\$64.68	100 -
TB216 -	taKEUCHI											
01/26	07:41	556613	SAWYER GRE		494	2.2	UDSL*	2.707	3.14740	0.20797	\$9.08	
				Miles:	6	2.2		2.707			\$9.08	107
Unit57 -	2009 F150											0 1
01/02 01/09 01/16 01/23 01/30	07:51 08:07 11:15 07:53 09:50	556613 556613 556613 556613	SAWYER GRE SAWYER GRE SAWYER GRE SAWYER GRE SAWYER GRE		71765 72035 72271 72496 72754	10.9 10.7 10.1 10.0 10.9	UE10 UE10 UE10 UE10 UE10	24.369 25.201 23.396 22.536 23.745	2.20850 2.20830 2.30850 2.30790 2.40810	0.20797 0.20797 0.20797 0.20797 0.20797	\$58.88 \$60.89 \$58.87 \$56.70 \$62.11	
				Miles:	1254	10.5		119.247			\$297.45	67
Dep	partment: (	67 - WATE	R DISTRIBUTION			Departme	UE10 UDSL*	119.247 38.487 157.734			\$297.45 \$129.17 \$426.62	
SITE LE	GEND			- Auto-		•						
SITE#	SITE N	AME			ADDRESS				CITY			STATE
556613	Exxpres	s Mart #27			3911 Pure A	tlantic Rd			Groves			TX

PAID
FEB 1 6 2024
FINANCE



556613

# **FLEET MANAGEMENT REPORT**

Account #

217874

FLEET#

228771

Name:

CITY OF GROVES

MATCHING STATEMENT #

Groves

NP65910783

Page:

16 of 18

TX

	Transaction Detail 1	for Customer NC	D. 228771 - CITY	OF GROVES;	1/1/2024 - 1/31/2024
-					

Department: 68 - WASTEWATER COLLECTION

Exxpress Mart #27

SubDepa	artment: N	lo Sub-Dep	partment								
DATE	TIME	SITE	DRIVER	ODOMETER	MPG	FUEL TYPE	QTY	NET PRICE	TAXES	TOTAL AMT	EXCEPT CODE**
VACUUN	1 - 2012 V	ACUUM TE	RUCK								
01/27 01/31	14:38 14:27	556613 556613	Kolby Schu Kolby Schu	13944 13972	3.2 0.5	UDSL* UDSL*	36.362 52.448	3.14780 3.14810	0.20797 0.20797	\$122.03 \$176.02	
			Mile	s: 143	1.9		88.810			\$298.05	107.
Dep	artment:	68 - WAST	EWATER COLLECTION			UDSL*	88.810			\$298.05	
					Departme	ent Totals -	88.810			\$298.05	
SITE LE	GEND										
SITE #	SITEN	AME		ADDRESS				CITY			STATE

3911 Pure Atlantic Rd

PAID
FEB 16 2024
FINANCE



# **FLEET MANAGEMENT REPORT**

Account #

217874

FLEET#

228771

Name:

CITY OF GROVES

MATCHING STATEMENT #

NP65910783

Page:

17 of 18

Department: Garag	јe
-------------------	----

SubDepa	artment: 4	2										
DATE	TIME	SITE	DRIVER	C	DOMETER	MPG	FUEL TYPE	QTY	NET PRICE	TAXES	TOTAL AMT	EXCEPT CODE**
93 - 04 F	FORD F350											
01/02 01/23	08:11 13:29	556613 350503	Mark Berge Mark Berge	_	75507 75754	6.3 8.8	UE10 UE10	30.718 28.060	2.20820 2.40840	0.20797 0.20797	\$74.21 \$73.41	1.
				Miles:	440	7.6		58.778			\$147.62	42 =
FORD16	- 05 FORE	F150										
01/08 01/10 01/16 01/22 01/25 01/29	11:35 13:43 11:00 13:13 12:10 14:03	556741 556741 556741 556741 556741	Adam Allre Adam Allre Adam Allre Adam Allre Adam Allre Adam Allre	Miles:	161112 161209 161324 161469 161562 161673	9.7 9.7 9.6 9.8 9.3 11.2	UE10 UE10 UE10 UE10 UE10 UE10	12.033 9.949 12.004 14.814 10.000 9.941 68.741	2.20730 2.20730 2.30760 2.30860 2.30800 2.30760	0.20797 0.20797 0.20797 0.20797 0.20797 0.20797	\$29.07 \$24.03 \$30.20 \$37.27 \$25.16 \$25.01	46-
Suk	Departme	nt: 42				Cb.Da.	UE10	127.519			\$318.36	
Don	Department: Garage					SubDe	pt Totals - UE10	127.519			\$318.36 \$318.36	
Det	arunent: (	Jaraye				Departme	ent Totals -	127.519			\$318.36	

### SITE LEGEND

SITE#	SITE NAME	ADDRESS	CITY	STATE
350503	Everyday #2	2501 Magnolia Ave	Port Neches	TX
556613	Exxpress Mart #27	3911 Pure Atlantic Rd	Groves	TX
556741	Exxpress Mart #26	5410 W Parkway St	Groves	TX
OTHER C	CHARGES			
	02/05/2024		Tax Exempt Filing Fee	\$143.73
	02/05/2024		Extended Network Pricing	\$36.00
	02/05/2024		Fraud Protector Fee	\$368.00
	02/05/2024		Accelerator Rewards Elite	\$552.00
	02/05/2024		Regular Package Fee	\$551.08
	02/05/2024		Monthly Billing Cycle Fee	\$276.00
			Total Other Charges	\$1,926.81

PAID FEB 16 2024

FINANCE

# Site Updates

# **New Sites**

Address	City	State	Description	Fuel [	Diesel Maint.		Open 24 Hrs
250 N Apollo Rd	Salt Lake City	UT	Unbranded	Υ		Υ	Υ
2624 S 1st St	Tucumcari	NM	Circle K	Y	Υ	Y	Υ
5566 W Herriman Main St	Herriman	UT	Maverik	Υ	Υ	Υ	Υ
6031 South 900 East	Murray	UT	Maverik	Y	Υ	Y	Υ
10950 E Mississippi Ave	Aurora	CO	Maverik	Υ	Υ	Υ	Υ
1875 S Havan St	Aurora	CO	Maverik	Y	Υ	Y	Y
4685 W 4000 S	West Haven	UT	Maverik	Y	Υ	Υ	Y
1647 S Dixie Dr	Saint George	UT	Maverik	Y	Υ	Υ	Υ
4109 E Main St	Farmington	NM	Maverik	Υ	Υ	Υ	Υ
3098 E University Ave	Las Cruces	NM	Maverik	Υ		Υ	
3289 S Fork Bld	Idaho Falls	ID	Maverik	Υ	Υ	Y	Υ
111 Garner Lake Rd	Gillette	WY	Maverik	Υ	Υ	Υ	Υ
13639 South 200 West	Draper	UT	Maverik	Υ	Υ	Υ	Υ
9780 South Redwood Rd	South Jordan	UT	Maverik	Υ		Υ	Υ
808 Smead Pkwy	Caldwell	ID	Maverik	Υ		Υ	
450 Crossroads Blvd	Windsor	CO	Maverik	Υ		Υ	
381 S Innovation Ln	Meridian	ID	Maverik	Υ		Υ	
188 North Broadway	Tooele	UT	Unbranded	Υ	Υ	Υ	
909 Beglis Pkwy	Sulphur	LA	Unbranded	Υ	Υ	Υ	
20191 Plank Rd	Zachary	LA	Shell	Υ	Υ	Υ	Υ
	250 N Apollo Rd 2624 S 1st St 5566 W Herriman Main St 6031 South 900 East 10950 E Mississippi Ave 1875 S Havan St 4685 W 4000 S 1647 S Dixie Dr 4109 E Main St 3098 E University Ave 3289 S Fork Bld 111 Garner Lake Rd 13639 South 200 West 9780 South Redwood Rd 308 Smead Pkwy 450 Crossroads Blvd 381 S Innovation Ln 188 North Broadway	250 N Apollo Rd 2624 S 1st St Tucumcari 5566 W Herriman Main St Herriman 3031 South 900 East Murray 10950 E Mississippi Ave 1875 S Havan St 4685 W 4000 S West Haven 31647 S Dixie Dr 31647 S Dixie Dr 31647 S Dixie Dr 31648 E University Ave 31649 E Wain St 31649 S Fork Bld 31649 S Fork Bld 31649 S South 200 West 31649 S South Redwood Rd 31649 S Smead Pkwy Caldwell 31650 Crossroads Blvd 3170 Meridian 3188 North Broadway 31950 Sulphur	250 N Apollo Rd Salt Lake City UT 2624 S 1st St Tucumcari NM 5566 W Herriman Main St Herriman UT 5031 South 900 East Murray UT 10950 E Mississippi Ave Aurora CO 1875 S Havan St Aurora CO 1875 S Havan St Aurora UT 1647 S Dixie Dr Saint George UT 174109 E Main St Farmington NM 18098 E University Ave Las Cruces NM 1811 Garner Lake Rd Gillette WY 18639 South 200 West Draper UT 18780 South Redwood Rd South Jordan UT 1808 Smead Pkwy Caldwell ID 1808 Smead Pkwy Caldwell ID 1818 North Broadway Tooele UT 1809 Beglis Pkwy Sulphur LA	250 N Apollo Rd 2624 S 1st St Tucumcari NM Circle K 2626 W Herriman Main St Herriman UT Maverik 3031 South 900 East Murray UT Maverik 10950 E Mississippi Ave Aurora CO Maverik 1875 S Havan St Aurora CO Maverik 1865 W 4000 S West Haven UT Maverik 1964 S Dixie Dr Saint George UT Maverik 1998 E University Ave 1938 S Fork Bld 1914 Idaho Falls 1915 Maverik 19780 South Redwood Rd 19780 South Redwood Rd 1988 Smead Pkwy Caldwell 1988 North Broadway Compared	250 N Apollo Rd Salt Lake City UT Unbranded Y 2624 S 1st St Tucumcari NM Circle K Y 5566 W Herriman Main St Herriman UT Maverik Y 6031 South 900 East Murray UT Maverik Y 10950 E Mississippi Ave Aurora CO Maverik Y 1875 S Havan St Aurora CO Maverik Y 1875 S Havan St Aurora UT Maverik Y 18656 W 4000 S West Haven UT Maverik Y 1867 S Dixie Dr Saint George UT Maverik Y 1869 E Main St Farmington NM Maverik Y 1870 E Main St Farmington NM Maverik Y 183289 S Fork Bld Idaho Falls ID Maverik Y 1811 Garner Lake Rd Gillette WY Maverik Y 1868 S South 200 West Draper UT Maverik Y 18780 South Redwood Rd South Jordan UT Maverik Y 18780 Smead Pkwy Caldwell ID Maverik Y 1881 S Innovation Ln Meridian ID Maverik Y 1881 S Inpopage UT Unbranded Y 1881 S Inpopage UT Maverik Y 1881 S Inpopage UT Unbranded Y	250 N Apollo Rd Salt Lake City UT Unbranded Y 2624 S 1st St Tucumcari NM Circle K Y Y 2624 S 1st St Tucumcari NM Circle K Y Y 2631 South 900 East Murray UT Maverik Y Y 2631 South 900 East Murray UT Maverik Y Y 2631 S Havan St Aurora CO Maverik Y Y 264685 W 4000 S West Haven UT Maverik Y Y 2647 S Dixie Dr Saint George UT Maverik Y Y 2649 S Wise Dr Saint George UT Maverik Y Y 26409 E Main St Farmington NM Maverik Y Y 26409 S Fork Bld Idaho Falls ID Maverik Y Y 26411 Garner Lake Rd Gillette WY Maverik Y Y 2658 S Fork Bld UT Maverik Y Y 26780 South Redwood Rd South Jordan UT Maverik Y 2680 S Smead Pkwy Caldwell ID Maverik Y 2690 Beglis Pkwy Sulphur LA Unbranded Y Y 2690 Beglis Pkwy Sulphur LA Unbranded Y Y 2600 Beglis Pkwy Sulphur LA Unbranded Y Y Y 2600 Beglis Pkwy Sulphur LA Unbranded Y Y Y 2600 Beglis Pkwy Sulphur LA Unbranded Y Y Y 2600 Beglis Pkwy Sulphur LA Unbranded Y Y Y 2600 Beglis Pkwy Sulphur LA Unbranded Y Y Y 2600 Beglis Pkwy Sulphur LA Unbranded Y Y Y 2600 Beglis Pkwy Sulphur LA Unbranded Y Y Y 2600 Beglis Pkwy Sulphur LA Unbranded Y Y Y 2600 Beglis Pkwy Sulphur LA Unbranded Y Y Y 2600 Beglis Pkwy Sulphur LA Unbranded Y Y Y 2600 Beglis Pkwy Sulphur LA Unbranded Y Y Y 2600 Beglis Pkwy Sulphur LA Unbranded Y Y Y 2600 Beglis Pkwy Sulphur LA Unbranded Y Y Y 2600 Beglis Pkwy Sulphur LA Unbranded Y Y Y 2600 Beglis Pkwy Sulphur LA Unbranded Y Y Y 2600 Beglis Pkwy Sulphur LA Unbranded Y Y Y 2600 Beglis Pkwy Sulphur LA Unbranded Y Y Y 2600 Beglis Pkwy Sulphur LA Unbranded Y Y Y 2600 Beglis Pkwy Y Y Y Y Y Y Y Y Y Y Y	Address

PAID FEB 16 2024 FINANCE

# PURCHASING REQUISITION /QUOTES

City of Groves, Dept. of Public Works

DATE:	February 12, 2024	P.O. NUMBER:	09-36627	
TO:	Kevin Carruth	FROM: Coby I	Ooucet	
Purchase R	ecommendation			
Recommended (	Company: Republic Services (32466)			
Items to be Purc	chased: Sludge Disposal		The second secon	
CHARGE ACCOUNT	ITEM DESC.	QTY	UNIT COST	TOTAL COST
11-5-54-05-170	Sludge Disposal January	1	\$7,961.23	\$7,961.23
				\$0.00
				\$0.00
				\$0.00
				\$0.00
				\$0.00
				\$0.00
	RECEIVED			\$0.00
	A Child A Prince			\$0.00
	FEB 1 5 2024			
	* Note: Purchases greater than \$5	000.00 Require Council ap	proval <u>before</u> ordering!	\$7,961.23

# **REASONS FOR PURCHASE:**

FINANCE

SLUDGE HAULED FROM WWTP TO LANDFILL FOR DISPOSAL JANUARY

	QUOTES	
	COMPANY NAME	COST
1.		\$
2.		\$
3.		\$
4.		\$
5.		\$

Approved by: (PW Director)	Date: 2-11-2024
Approved by: (City Manager)	Date:
Date Council Approved	

DATE:

February 12, 2024



6425 Highway 347 Beaumont TX 77705

**Customer Service** (409) 724-2371

RepublicServices.com/Support

Important Information

It's easy to go paperless! Sign up for Paperless Billing at RepublicServices.com and enjoy the convenience of managing your account anytime, anywhere, on any device.

Account Number Invoice Number Invoice Date

0862-001160921 January 31, 2024

3-0862-1266188

Past Due on 01/31/24 \$11,997.14 Payments/Adjustments -\$3,055.30 **Current Invoice Charges** \$7,961.23

<b>Total Amount Due</b>	<b>Payment Due Date</b>
\$16,903.07	Past Due

DA	11	/NA	EN	PTI	IA	n		18	TA	MER	VTS	
~	-01	IV		110	m		,,	O	111		VIO	

PATIVIEN 13/ADJUSTIVIEN 13				
Description	Reference			Amount
Payment - Thank You 01/09	77708			-\$3,055.30
CURRENT INVOICE CHARGES				
Description	Reference	Quantity	Unit Price	Amount
Groves Water Reclaim Ctr>fel 4925 Mckir	nley Ave CSA SAG05250		V	
Groves, TX	-			
1 Waste Container 2 Cu Yd, 1 Lift Per Wee	ek			
Pickup Service 01/01-01/31			\$139.17	\$139.17
Fuel Recovery Fee				\$27.35
Location Total				\$166.52
Groves Water Reclaim Ctr>fel 1222 Taft A Port Arthur, TX 2 Waste Container 2 Cu Yd, 2 Lifts Per We			P022 47	<b>6000 45</b>
Pickup Service 01/01-01/31			\$233.47	\$233.47
Fuel Recovery Fee				\$45.88
Location Total				\$279.35
Groves Water Reclaim Ctr>rol 1222 Taft A Port Arthur, TX	Ave PO Robert Harding			
1 Waste Container 20 Cu Yd, 5 Lifts Per W	leek Special Waste			
Pickup Service 12/29		1.0000	\$348.95	\$348.95
St 127340 M 2717879 Wt 444185				
Pickup Service 01/02	Philo Elliott	1.0000	\$348.95	\$348.95



FINANCE Pickup Service 01/02 St 130772 M 2717878 Wt 444471 St 129894 M 2717877 Wt 444537 Pickup Service 01/04

St 123708 M 2717876 Wt 444597 Pickup Service 01/05 St 123716 M 2717875 Wt 444721

Past Due	<b>30 Days</b>	<b>60 Days</b>	<b>90+ Days</b>
	\$8,941.84	\$0.00	\$0.00



6425 Highway 347 Beaumont TX 77705 Please Return This Portion With Payment

**Total Enclosed** 

Account Number	3-0862-1266188
Invoice Number	0862-001160921

**Total Amount Due** 

**Payment Due Date** 

1.0000

1.0000

1.0000

\$348.95

\$348.95

\$348.95

\$348.95

\$348.95

\$348.95

\$16,903.07

**Past Due** 

հրժիր իկզմը վիալ կիալ կրժականգներ ժերհիկ նենի վկրդու

CITY OF GROVES ATTN A/P **GULF COAST WATER RECLAIM CTR** 

3947 LINCOLN AVE GROVES TX 77619-4604

Return Service Requested

Make Checks Payable To:

**REPUBLIC SERVICES #862** PO BOX 78829 PHOENIX AZ 85062-8829



**Account Number** Invoice Number Invoice Date

3-0862-1266188 0862-001160921 January 31, 2024

**CURRENT INVOICE CHARGES** 

CORRENT INVOICE CHARGES				
Description	Reference	Quantity	Unit Price	<u>Amount</u>
Pickup Service 01/08		1.0000	\$348.95	\$348.95
St 121803 M 2717874 Wt 444778				
Pickup Service 01/09		1.0000	\$348.95	\$348.95
St 121808 M 2717873 Wt 444839		4 0000	#240 DE	#240 OF
Pickup Service 01/10 St 123719 M 2717872 Wt 444978		1.0000	\$348.95	\$348.95
Pickup Service 01/11		1.0000	\$348.95	\$348.95
St 123723 M 2717871 Wt 445256		1.0000	φ0-10.00	ψ0-10.50
Pickup Service 01/12		1.0000	\$348.95	\$348.95
St 123727 M 2717870 Wt 445568			4	
Pickup Service 01/16		1.0000	\$348.95	\$348.95
St 122300 M 2717869 Wt 446858				
Pickup Service 01/18		1.0000	\$348.95	\$348.95
St 121468 M 2717868 Wt 447172		4 0000	0040.05	0040.05
Pickup Service 01/19		1.0000	\$348.95	\$348.95
St 121472 M 2717867 Wt 447538 Pickup Service 01/22		1.0000	\$348.95	\$348.95
St 122254 M 2717866 Wt 448318		1.0000	Ψ040.95	Ψ040.90
Pickup Service 01/23		1.0000	\$348.95	\$348.95
St 121480 M 2717865 Wt 448380			72.00.00	+-,
Pickup Service 01/24		1.0000	\$348.95	\$348.95
St 122262 M 2717864 Wt 448430				
Pickup Service 01/25		1.0000	\$348.95	\$348.95
St 122266 M 2717863 Wt 448469		4 0000	0040.05	0040.05
Pickup Service 01/26 St 122268 M 2717862 Wt 448505		1.0000	\$348.95	\$348.95
St 122206 W 27 17602 Wt 446505				
Fuel Recovery Fee				\$1,234.26
Location Total				\$7,515.36
Total Fuel Recovery Fee				\$1,307.49
CURRENT INVOICE CHARGES, Due by Feb	oruary 20, 2024			\$7,961.23



# PURCHASING DOCUMENT FOR QUOTES ONLY

City of Groves, Dept. of Public Works and Engineering

DATE: February 21, 2024	P.O. NUMBER: 09-36696
TO: Kevin Carruth	FROM: Troy W. Foxworth

# Purchase Recommendation

Recommended Company: Soutex Surveyor&	Engineers		
Items to be Purchased: Engineering Pay Re	equest No. I	V	
ITEM DESC.	QTY	UNIT COST	TOTAL COST
Plan set /Bidding (15% this bill) 95% complete	1	\$10,050.00	\$10,050.00
	1		\$0.00
			\$0.00
			\$0.00
			\$0.00
			\$0.00
* Note: Purchases greater than \$5000.00 Require	e Council appro	val <u>before</u> ordering!	\$10,050.00*

# REASONS FOR PURCHASE:

Payment request for Engineering services at Wastewater treatment plant. Services include surveying plan set, and bidding for the installation of a new screening system and grit classifier at the headworks. This contract was presented to the council and approved at the council meeting on 8-28-2023.

	QUOTES	
	COMPANY NAME	COST
1.		\$
2.		\$
3.		\$
4.		\$
5.		\$

J.			Ψ
CHARGE NUMBER:	11-5-67-09-604	VENDOR NUMBER:	22346
	110	_	,
		_	
		_	
Requested by: Troy Fo	oxworth	Date: Feb	ruary 21, 2024
Approved by:	26	Date:	7-21-2024
(PW Director)		Deter	
Approved by:		Date:	
(City Manager)			
Date Council Approved			



TBPE Firm No. F-5755 TBPLS Firm No. 10123800 LA EF.0005711

3737 Doctors Drive Port Arthur, Texas 77642 Office (409) 983.2004 Fax (409) 983.2005

09-36696

# **Invoice**

BILL TO City of Groves

3947 Lincoln Avenue Groves, Texas 77619

City Manager / Accounts Payable

DATE

2/7/2024

INVOICE # 51675

Project No. 23-0445

ITEM

DESCRIPTION

**AMOUNT** 

CITY OF GROVES WWTP Improvements 2023

Installation of New Mechanical Bar Screen & Grit Classifier

TOTAL Contract Amount: \$ 128,000.00

Previously Billed: \$ 75,100.00 (as of 1/11/2024)

**ENGINEER** 

III. PLAN SET / BIDDING

Amount: \$ 67,000.00

95% Completed to Date (15% THIS BILLING)

10,050.00

# **RECEIVED**

FEB 15 2024

FINANCE

**Total** \$10,050.00

Payments/Credits

\$0.00

**Balance Due\$10,050.00** 

We appreciate your business. Please call again.

### PURCHASE ORDER

City of Groves

\_\_\_\_\_\_

PURCHASE ORDER # 09-36653

02/14/2024

ISSUED TO:

TYLER TECHNOLOGIES, INC.

PO BOX 203556

DALLAS, TX 75320-3556

VEND #: 01-22509 SHIP TO:

City of Groves City Hall 3947 Lincoln Avenue Groves, TX 77619 Purchasing Department

UNITS	DESCRIPTION	G/L ACCOUNT		PRICE	AMOUNT
0.00	INCODE ANNUAL COSTS INCODE ANNUAL COSTS	01 -5-05-09-900	COMPUTER SYSTEM/SOFTWARE	0.00	76,350.21

# **RECEIVED**

FEB 15 2024

**FINANCE** 

\*\*\* TOTAL \*\*\* 76,350.21

ORDERED BY: LAMAR OZLEY

APPROVED BY: LAMAR OZLEY



# Remittance:

Tyler Technologies, Inc (FEIN 75-2303920) P.O. Box 203556 Dallas, TX 75320-3556

# **Invoice**

Invoice No 025-452227

Date 02/01/2024 Page 1 of 2

**Questions:**Tyler Technologies - Local Government
Phone: 1-800-772-2260 Press 2, then 2

Email: ar@tylertech.com



Bill To: CITY OF GROVES 3947 LINCOLN **GROVES, TX 77619**  Ship To: CITY OF GROVES 3947 LINCOLN **GROVES, TX 77619** 

Cust NoBillTo-S 43206 - MAIN -	-	<b>Ord No</b> 190991	PO Number	<b>Current</b> USD	cy	Terms NET30	<b>Due Date</b> 03/02/2024
Date	Descri	ption			Units	Rate	Extended Price
Contract No.: Groves, T System Mana Maintenance	agement S	ervices //ar/2024, End: 28/F	eb/2025		1	9,158.86	9,158.80
Secure Signa Human Reso	nnel Mana tures - (Ind urces Base	gement Suite Maint cludes 2 Signatures e Package - Mainter Entry - Maintenance	- Maintenance nance		1		\$5,533.92
/lunicipal Justice Annua Brazos Citati		Device Interface - M			1		\$0.00
Maintenance Start: 29 Municipal Justice Annua Court Online	al Fees	24, End: 27/Feb/2		CEIVED	1		\$1,500.00
Online Access Annual F	ees	nponent - Annual Fe		N 3 U ZUZ4	1		\$3,120.00
//aintenance: Start: 0	1/Mar/20	24, End: 28/Feb/	2025	AMIACE			
RP Pro Document Mai Tyler Output	_	Annual Fees Server - Maintenan	ce		1		\$973.23
RP Pro Financials Anr General Ledg Budget Prend Check Recor Accounts Pay Payroll/Perso Inventory Cor Purchase Ord Forms Overla ERP Pro Utilities Annua Utility CIS Sy	per persion pe				1		\$23,023.29 \$20,477.12
Service Orde Central Cash Utility Handho	r Managen Collection eld Meter-F eld Meter-F						
Hardware Annual Fees Epson TM 95	0-II Receip	ot Printer			1		\$5,530.6



# Remittance:

Tyler Technologies, Inc (FEIN 75-2303920) P.O. Box 203556 Dallas, TX 75320-3556

# **Invoice**

**Invoice No** 025-452227

**Date** 02/01/2024

**Page** 2 of 2

### **Questions:**

Tyler Technologies - Local Government Phone: 1-800-772-2260 Press 2, then 2

Email: ar@tylertech.com

Bill Ta: CITY OF GROVES 3947 LINCOLN GROVES, TX 77619 Ship To: CITY OF GROVES 3947 LINCOLN GROVES, TX 77619

	<b>90991</b>	PO Number	<b>Currency</b> USD	<i>Terms</i> NET30	<b>Due Date</b> 03/02/2024
Date Description	on		Units	Rate	Extended Price
APG Automated Cash Draw	er er				
APG Automated Cash Draw	er er				
Epson TM-H6000III Therma	ıl Receipt Printe	•			
Media Plus Automated Cash	h Drawer				
Municipal Justice Annual Fees			1		\$5,826.96
Court Case Management					
Third Party System Software			1		\$706.19
System Software Non SQL	Maintenance				
System Software Non SQL	Maintenance				
Tyler University			1		\$500.00
Tyler U					

### \*\*ATTENTION\*\*

Order your checks and forms from Tyler Business Forms at 877-749-2090 or tylerbusinessforms.com to guarantee 100% compliance with your software.

Subtotal

76,350.21

Sales Tax

\$0.00

**Invoice Total** 

76,350.21

City of Crove

<sup>2</sup>age 67

### PURCHASE ORDER

City of Groves

PURCHASE ORDER # 09-36664

02/15/2024

ISSUED TO:

VEND #: 01-23403

TO: VEND #: 01-23403 S
WATHEN, DESHONG & JUNCKER, L.L.P.

4140 GLADYS AVE SUITE 101

BEAUMONT, TX 77706-3648

SHIP TO:

City of Groves City Hall

3947 Lincoln Avenue Groves, TX 77619

Purchasing Department

UNITS	DESCRIPTION	G/L ACCOUNT		PRICE	AMOUNT
0.00	INTERIM BILL FOR FYE23 AU INTERIM BILL FOR FYE23 AUDIT	01 -5-05-06-020	CITY AUDITOR	0.00	15,000.00

# **RECEIVED**

FEB 15 2021

**FINANCE** 

\*\*\* TOTAL \*\*\* 15,000.00

ORDERED BY: LAMAR OZLEY

APPROVED BY: LAMAR OZLEY

# Wathen, DeShong & Juncker, L.L.P.

4140 Gladys Avenue, Suite 101 Beaumont, TX 77706-3648 (409) 838-1605 www.wdjcpa.com

City of Groves Lamar Ozley 3947 Lincoln Ave. Groves, TX 77619

For

Client ID: 10750 Invoice #: 74621 January 25, 2024

Professional Services Rendered: Interim billing for the performance of the financial 30, 2023.	15,000.00	
	Billed Time & Expenses	\$15,000.00
	Invoice Total	\$15,000.00
	Beginning Balance	\$0.00
	Invoices	15,000.00
	Receipts	0.00
	Adjustments	0.00
	Amount Due	\$15,000.00

RECEIVED

JAN 3 U 2024

FINANCE

 01/25/2024
 12/31/2023
 11/30/2023
 10/31/2023
 09/30/2023+
 Total

 15,000.00
 0.00
 0.00
 0.00
 \$15,000.00

Please return this portion with payment. Please make checks payable to Wathen, DeShong & Juncker, L.L.P.

Client ID:

10750

City of Groves

Invoice:

74621

Date:

01/25/2024

Amount Due:

\$15,000.00

Amount Enclosed:

\$\_\_\_\_\_

City of Groves